COVID-19 Situational Report in the ASEAN Region

ASEAN Biodiaspora Virtual Center (ABVC)

as of September 27, 2021



COVID-19: Highlights and Situation Overview

Global Update

- Worldwide, there have been over 232 million cases and over 4 million deaths attributed to COVID-19.
- The World Health Organization (WHO) reported that as of September 21, all regions reported a substantial decline in weekly new cases. Globally, there were a total of only 3.6 million (10% decline) new COVID-19 cases and 60,000 (3.2% decline) new deaths reported between September 13 to 19. Unlike last week, the number of new deaths in the African and European regions remained consistent. The other regions continued to report a decline in new deaths, with the largest decrease (27%) being in South-East Asia. Only the Western Pacific region had an increase of 7% in new deaths over the past week. Based on the BlueDot COVID-19 Data Suite, as of September 23, the top five countries with the highest seven-day rolling average number of daily new cases are the United States, United Kingdom, Brazil, India, and Turkey. The top five countries with the highest seven-day rolling average number of daily new cases per million population are Bermuda, Grenada, New Caledonia, Serbia, and Mongolia. As of September 23, North and Central America remains the region with the largest proportion of countries (27%, or 11 out of 41) with a high incidence rate (>350 cases per 100,000 over the past 14 days) and a stable or increasing trend in daily new cases over the last seven days. Europe has the highest proportion of countries (16%, or eight out of 51) with a low (<=140 cases) to moderate (140.1 350 cases) incidence rate and an increasing trend in new cases over the last seven days. Africa is the continent with the highest proportion of countries (66%, or 37 out of 56) reporting a low incidence rate (<= 140 cases) with a stable or decreasing trend in new cases, followed closely again by South America (64%, nine out of 14).
- On September 18, media sources reported the identification of a new Delta variant in the United Kingdom (UK) that contains the E484K mutation, which was first detected in UK sequences on July 22, 2021. The E484K mutation was first identified in the Beta variant (first detected in South Africa) and the presence of this mutation in the SARS-CoV-2 virus may have an impact on the body's immune response to the virus and, possibly, vaccine effectiveness. Currently, the Delta virus with the E484K mutation is not yet classified as either a Variant Under Investigation or a Variant of Concern. Due to the properties associated with the E484K mutation, Public Health England (PHE) has classified it as a "signal under investigation". According to PHE's latest technical briefing on Delta, the E484K mutation is "potentially antigenically significant" in that it could make the Delta variant more resistant to current vaccines. Currently, available vaccines offer strong protection against the Delta variant, and while this mutation may decrease their level of protection, it is not expected to make them ineffective. As of September 13, 19 cases of Delta with the E484K mutation have been identified in the UK: 17 in England and two in Scotland. Three of the 17 cases reported in England have been linked to travel through Latvia and Nigeria. As of September 13, internationally, a total of 99 cases of Delta with the E484K mutation have been identified, with 25 in the United States, 22 in Denmark, 21 in Turkey, six in Italy, and three in Germany. While the prevalence of the Delta variant with the E484K mutation remains low, scientists have expressed concerns that the combination of the highly transmissible properties of the Delta variant with an immune escape mutation could pose a threat to vaccines in the future.

Regional Update

• Malaysia's Ministry of Health reported that a total of 472 COVID-19 cases sequenced between September 13 and 25 nationwide were found to be a Delta variant. It also revealed the bulk of the cases were found in Sarawak with 302 out of the cases sequenced. This was followed by Selangor which recorded 54 Delta cases, Sabah 25 and Penang 23, while the Delta variant were also found in cases in Johor,

Kuala Lumpur, Perlis, Terengganu, Kedah, Negri Sembilan, Melaka, Putrajaya and Kelantan. It was also revealed that three cases of Beta, another Variant of Concern (VOC), were also detected nationwide during the same period. Two cases of the Beta variant were detected in Sabah and one case was found in Penang. Meanwhile, two localities in Pahang involving Kampung Orang Asli Sungai Mai, Jerantut and Kampung Inoi, Rompin (Orang Asli Pinggiran village) will be come under enhanced movement control order (EMCO) starting from September 28 (Tuesday) until October 11. National Security Council (MKN) director-general said that the decision was made after evaluating the COVID-19 infection risks and trends in the localities tabled by the Health Ministry.

• Philippines' authority announced on September 27 (Monday) that at least 294 areas in the National Capital Region are under granular lockdown. The small-scale lockdowns, aimed to prevent the transmission of COVID-19 while opening the economy, were recorded in 151 barangays in 10 cities as of September 26 (Sunday). In addition, Metro Manila will be under general community quarantine with Alert Level 4 until September 30 and that granular lockdowns are implemented in special areas of concern.

Vaccine Update

- A total of 10 countries account for 70% of all vaccinations administered globally as of September 23. The top five countries/territories with the highest number of cumulative people vaccinated with at least one dose per 100,000 population are Gibraltar (118,350), Palau (98,330), United Arab Emirates (91,670), Portugal (87,590), and Cayman Islands (82,400). Conversely, the top five countries with the lowest number of cumulative people vaccinated with at least one dose per 100,000 population are the Democratic Republic of the Congo (100), Haiti (370), Tanzania (570), Chad (580), and South Sudan (610).
- Malaysia's Special Committee on COVID-19 Vaccine Supply (JKJAV) that total of 19,633,681 individuals or 83.1% of the adult population in the country has been fully vaccinated against COVID-19 while 93.7% of Malaysia's adult population or 22,834,060 people received at least one dose of a COVID-19 vaccine as of Sunday (September 26). Based on the Health Ministry's data on its CovidNow website, a total of 269,465 doses of the vaccine were administered on Sunday wherein 117,196 of which were for first-dose recipients and 152,269 others were second-dose recipients. In addition, more than half or 50.5% of the adolescents aged 12 to 17 years in Sabah had received the first dose of COVID-19 vaccine as of September 26.
- Thailand received 300,000 doses of AstraZeneca vaccines on September 26 (Sunday) from Japan. This is the third donation the Japanese government has made to help Thailand in its battle against the COVID-19 pandemic. In July, Japanese officials made a donation of 1.05 million AstraZeneca vaccines that Thailand had requested be used to inoculate elderly people that are at high risk in Bangkok. At the beginning of this month, Japan made a second donation of 300,000 vaccines on September 8, along with 775 oxygen concentrators needed to care for severe COVID-19 infections. Japan also donated equipment to help the cold chain system that keeps vaccines at very low temperatures during storage, transportation, and distribution. Their donation of another 300,000 vaccines that arrived on Sunday brings the total to 1.65 million AstraZeneca vaccines that the Japanese government has donated to help Thailand inoculate its citizens to protect from COVID-19. Over 50 million Covid vaccines have been administered in Thailand after a record-setting 1.4 million doses administered on September 24.

Travel Advisories (new update/s)

• Thailand: Thailand will waive its mandatory quarantine requirement in Bangkok and nine regions starting November 1 to vaccinated arrivals as the country tries to boost its immunization rate and revive its battered tourism sector. The regions include popular tourist areas

Chiang Mai, Phangnga, Krabi, Hua Hin, Pattaya, and Cha-am, and follow the successful reopening of Phuket and Samui islands to vaccinated people in pilot schemes since July. Authorities will also reduce the quarantine time nationwide for visitors arriving from October 1, the COVID-19 task force said, halving it to seven days for vaccinated arrivals, and cutting it to 10 days for those not inoculated. It will also further ease restrictions from Friday in 29 "dark red" provinces under maximum control, including Bangkok.

• Malaysia: Interstate travel will likely be allowed during the first half of October according to the National Recovery Council's Chairman.

Cases and Deaths as of 27 September 2021

- As of 27 September 2021 (2PM, GMT+8), worldwide, there were **232,973,094** confirmed cases, including **4,767,618** deaths. Globally, Case Fatality Rate (CFR) was **2.0.**
- In **China**, there were **124,464** confirmed cases with **5,690** deaths, including deaths in Hong Kong (213) and Taiwan (841). Confirmed cases in China include confirmed cases in Hong Kong (12,194), Macau (63), and Taiwan (16,189). CFR was **4.6**.
- 11,896,986 confirmed cases of COVID-19 have been reported in the ASEAN region with a total of 259,060 deaths, with a CFR of 2.2.

REGION	COUNTRY	FIRST CONFIRMED CASE(S)	LATEST REPORT ON CONFIRMED CASE(S)	TOTAL CONFIRMED CASES	NEW CASES (7-DAY ROLLING AVERAGE)	TOTAL DEATHS	NEW DEATHS (7-DAY ROLLING AVERAGE)	CASE FATALITY RATE	CUMULATIVE CASES/ 100,000	NUMBER OF TESTS LAST 14 DAYS/ 100,000	CUMULATIVE VACCINATED	CUMULATIVE FULLY VACCINATED	FULLY VACCINATED / 100
ASEAN	Brunei	10-Mar-20	26-Sep-21	6,540	254 (213)	37	-(2)	0.6%	1,509		262,982	169,900	38.5
REGION	Cambodia	27-Jan-20	26-Sep-21	109,087	830 (713)	2,243	25 (19)	2.1%	662	-	12,950,149	10,774,063	63.6
	Indonesia	02-Mar-20	26-Sep-21	4,208,013	1,760 (2,464)	141,467	86 (143)	3.4%	1,555	722	85,433,518	47,996,105	17.4
	Lao PDR	24-Mar-20	26-Sep-21	21,819	292 (376)	16	-	0.1%	304	721	2,799,549	1,909,360	25.9
	Malaysia	25-Jan-20	26-Sep-21	2,198,235	13,104 (14,344)	25,437	278 (285)	1.2%	6,880	-	22,717,042	19,481,412	59.4
	Myanmar	23-Mar-20	26-Sep-21	458,154	1,534 (1,654)	17,527	62 (65)	3.8%	848	432	5,530,365	3,471,251	6.3
	Philippines	30-Jan-20	26-Sep-21	2,490,858	20,623 (17,730)	37,405	- (88)	1.5%	2,304	669	25,195,827	19,671,725	17.7
	Singapore	23-Jan-20	26-Sep-21	85,953	1,443 (1,164)	76	3 (2)	0.1%	1,507	15,964	4,677,703	4,566,329	77.4
	Thailand	13-Jan-20	26-Sep-21	1,561,638	12,353 (12,166)	16,268	125 (129)	1.0%	2,243	468	29,501,110	15,899,158	22.7
	Vietnam	23-Jan-20	26-Sep-21	756,689	10,011 (9,947)	18,584	184 (213)	2.5%	784	2,796	30,027,703	7,555,545	7.7
				11,896,986	62,204	259,060	763	2.2%					

220,951,644 confirmed cases of COVID-19 have been reported in 222 countries/states (other than China, Hong Kong, Taiwan, Macau, and ASEAN countries):

REGION	COUNTRY	FIRST CONFIRMED CASE(S)	LATEST REPORT ON CONFIRMED CASE(S)	TOTAL CONFIRMED CASES	NEW CASES	TOTAL DEATHS	NEW DEATHS	CASE FATALITY RATE	CUMULATIVE CASES/ 100,000	NUMBER OF TESTS LAST 14 DAYS/ 100,000	CUMULATIVE IMMUNIZED	CUMULATIVE FULLY VACCINATED	FULLY VACCINATED/ 100
ASIA	Japan	16 Jan 2020	26-Sep-21	1,695,818	2,134	17,417	20	1.0%	1,343	747	85,829,323	70,730,572	56.1
PACIFIC	South Korea	20 Jan 2020	26-Sep-21	301,172	2,770	2,450	9	0.8%	582	769	37,749,854	22,997,770	44.8

Nepal	24 Jan 2020	26-Sep-21	791,392	730	11,096	9	1.4%	2,766	399	6,528,392	6,014,941	20.3
Australia	25 Jan 2020	26-Sep-21	97,550	1,743	1,231	11	1.3%	380	9,438	15,919,052	10,522,536	40.8
Sri Lanka	27 Jan 2020	26-Sep-21	513,609	1,078	12,680	71	2.5%	2,356	463	14,302,376	11,511,115	53.6
India	30 Jan 2020	26-Sep-21	33,678,243	26,998	447,225	276	1.3%	2,465	1,327	629,574,531	222,582,168	16.0
Afghanistan	24 Feb 2020	25-Sep-21	155,132	-	7,198	-	4.6%	408		773,002	430,744	1.1
Pakistan	26 Feb 2020	26-Sep-21	1,238,668	1,780	27,566	42	2.2%	572	293	56,229,457	25,493,964	11.3
New Zealand	28 Feb 2020	26-Sep-21	4,183	21	27	-	0.6%	85	3,287	3,192,380	1,725,151	35.5
Bhutan	05 Mar 2020	21-Sep-21	2,599	-	3	-	0.1%	341	2,437	574,135	494,279	63.4
Maldives	07 Mar 2020	25-Sep-21	84,290	-	231	-	0.3%	15,875	9,639	391,309	333,662	61.4
Bangladesh	08 Mar 2020	26-Sep-21	1,551,351	980	27,414	21	1.8%	951	183	23,783,472	15,855,476	9.5
Mongolia	10 Mar 2020	26-Sep-21	294,775	2,184	1,206	17	0.4%	9,140	7,097	2,250,137	2,126,240	63.9
Turkey	10 Mar 2020	26-Sep-21	7,039,500	25,861	63,166	228	0.9%	8,438	4,510	53,390,829	43,439,793	51.1
French Polynesia	12 Mar 2020	24-Sep-21	46,121	-	611	-	1.3%	16,514		150,277	131,903	46.7
Guam	15 Mar 2020	25-Sep-21	14,279	-	184	-	1.3%	8,535		126,713	111,806	67.5
New Caledonia	17 Mar 2020	26-Sep-21	6,185	226	83	11	1.3%	2,149		127,322	79,462	27.6
Fiji	18 Mar 2020	26-Sep-21	50,755	54	590	-	1.2%	5,703	-	587,948	387,320	42.9
Papua New Guinea	21 Mar 2020	24-Sep-21	19,278	-	225	-	1.2%	220	-	114,419	40,291	0.4
Timor Leste	21 Mar 2020	26-Sep-21	19,382	32	113	-	0.6%	1,499	-	424,568	251,323	18.7
Northern Mariana Islands	28 Mar 2020	28-May-21	183	-	2	-	1.1%	320		35,661	33,982	59.7
North Korea	24 Jul 2020	25-Jul-20	1	-	-	-	0.0%	0				
Solomon Islands	03 Oct 2020	16-Apr-21	20	-	-	-	0.0%	3		74,573	23,171	3.3
Wallis et Futuna	17 Oct 2020	06-May-21	445	-	7	-	1.6%	2,777		5,215	5,016	45.2
Marshall Islands	26 Oct 2020	17-Nov-20	4	-	-	-	0.0%	7		22,557	19,622	33.6
Vanuatu	11 Nov 2020	21-Apr-21	4	-	1	-	25.0%	1		42,840	14,344	4.6
Samoa	18 Nov 2020	12-Feb-21	3	-	-	-	0.0%	2		99,163	50,268	25.1
Micronesia	11 Jan 2021	11-Jan-21	1	_	_	_	0.0%	1		44,236	37,954	36.6

	Palau	31 May 2021	16-Sep-21	5	-	-	-	0.0%	28		17,670	15,503	86.6
MERICAS	USA	21 Jan 2020	26-Sep-21	43,732,341	6,737	706,085	27	1.6%	13,323	3,218	213,177,462	183,353,326	54.5
	Canada	25 Jan 2020	26-Sep-21	1,601,407	1,321	27,645	10	1.7%	4,214	2,801	29,027,807	26,715,928	70.2
	Brazil	26 Feb 2020	25-Sep-21	21,358,131	-	594,455	-	2.8%	10,086	-	148,959,378	86,085,238	40.2
	Mexico	28 Feb 2020	25-Sep-21	3,628,812	-	275,299	-	7.6%	2,844	153	63,317,849	44,278,675	34.0
	Saint Martin	01 Mar 2020	24-Sep-21	3,727	-	55	-	1.5%	9,807				
	Ecuador	01 Mar 2020	23-Sep-21	507,858	-	32,720	-	6.4%	2,923	76	11,077,714	9,847,355	55.1
	Dominican Republic	01 Mar 2020	26-Sep-21	357,149	215	4,039	4	1.1%	3,326	340	6,027,322	4,862,748	44.4
	Chile	03 Mar 2020	26-Sep-21	1,651,750	765	37,440	8	2.3%	8,715	2,530	14,980,956	14,093,250	73.4
	Argentina	03 Mar 2020	26-Sep-21	5,250,402	562	114,862	13	2.2%	11,683	373	29,398,567	21,216,344	46.5
	Peru	05 Mar 2020	25-Sep-21	2,172,261	-	199,228	-	9.2%	6,682	232	14,795,237	9,647,781	28.9
	Costa Rica	06 Mar 2020	24-Sep-21	521,182	-	6,189	-	1.2%	10,325	864	3,274,461	2,003,946	39.0
	Colombia	06 Mar 2020	26-Sep-21	4,951,675	1,422	126,145	43	2.5%	9,837	978	25,662,320	16,423,702	32.0
	French Guiana	06 Mar 2020	24-Sep-21	39,790	-	256	-	0.6%	20,352				
	Martinique	06 Mar 2020	21-Sep-21	40,545	-	582	-	1.4%	9,366				
	Paraguay	07 Mar 2020	25-Sep-21	459,804	-	16,142	-	3.5%	6,527	338	2,621,847	1,866,306	25.9
	Panama	10 Mar 2020	25-Sep-21	465,993	-	7,201	-	1.5%	10,974	1,837	2,915,017	2,207,676	50.4
	Bolivia	10 Mar 2020	25-Sep-21	498,790	-	18,698	-	3.7%	4,332	488	4,202,768	3,083,818	26.1
	Honduras	11 Mar 2020	24-Sep-21	363,017	-	9,679	-	2.7%	3,725		3,207,579	1,988,868	19.8
	Cuba	11 Mar 2020	26-Sep-21	854,167	6,673	7,227	64	0.8%	7,537	-	8,815,520	4,862,226	43.0
	Guyana	11 Mar 2020	25-Sep-21	30,907	-	754	-	2.4%	3,948		351,981	181,862	23.0
	Jamaica	12 Mar 2020	25-Sep-21	82,349	-	1,824	-	2.2%	2,793	573	518,836	220,722	7.4
	St Vincent and the Grenadines	12 Mar 2020	24-Sep-21	3,247	-	17	-	0.5%	2,936		19,984	13,093	11.8
	Saint Lucia	13 Mar 2020	25-Sep-21	11,144	-	185	-	1.7%	6,097		44,872	30,955	16.8
	Trinidad and Tobago	13 Mar 2020	25-Sep-21	49,822	-	1,451	-	2.9%	3,572	575	565,940	475,896	33.9
	Venezuela	13 Mar 2020	25-Sep-21	362,040	-	4,395	-	1.2%	1,270		8,800,000	5,250,000	18.3
	Guatemala	13 Mar 2020	26-Sep-21	549,560	956	13,375	44	2.4%	3,310	780	4,348,674	2,259,308	12.4
	Uruguay	13 Mar 2020	25-Sep-21	388,424	-	6,052	-	1.6%	11,221	2,970	2,727,819	2,562,679	73.5
	Curacao	13 Mar 2020	26-Sep-21	16,373	34	160	-	1.0%	10,393		97,724	89,069	54.1
	Puerto Rico	13 Mar 2020	25-Sep-21	180,346	-	3,127	-	1.7%	5,647		2,521,391	2,231,581	69.9

Suriname	13 Mar 2020	25-Sep-21	39,908	-	845	_	2.1%	6,864		224,646	167,339	28.3
Antigua and Barbuda	13 Mar 2020	25-Sep-21	2,923	-	64	-	2.2%	3,010	-	45,099	36,816	37.3
Guadeloupe	13 Mar 2020	22-Sep-21	53,140	-	690	-	1.3%	11,995				
Cayman Islands	13 Mar 2020	24-Sep-21	795	-	2	-	0.3%	1,224		54,890	54,890	82.5
Aruba	14 Mar 2020	25-Sep-21	15,405	-	165	-	1.1%	14,490		81,124	74,485	69.5
Bahamas	15 Mar 2020	23-Sep-21	20,603	-	522	-	2.5%	5,290		114,333	70,128	17.7
US Virgin Islands	16 Mar 2020	25-Sep-21	6,631	-	69	-	1.0%	6,219		53,429	46,192	44.1
Sint Maarten	17 Mar 2020	25-Sep-21	4,213	-	63	-	1.5%	10,343		25,672	23,487	54.1
Montserrat	17 Mar 2020	19-Sep-21	33	-	1	-	3.0%	353		1,472	1,384	27.8
Barbados	17 Mar 2020	25-Sep-21	7,401	-	64	-	0.9%	2,579		130,046	100,802	35.0
El Salvador	18 Mar 2020	25-Sep-21	102,024	-	3,185	-	3.1%	1,581	-	4,007,200	3,290,794	50.5
Nicaragua	18 Mar 2020	21-Sep-21	13,730	-	203	-	1.5%	210		502,324	286,178	4.3
Bermuda	18 Mar 2020	24-Sep-21	4,982	-	52	-	1.0%	7,794		43,855	42,821	69.0
Haiti	19 Mar 2020	24-Sep-21	21,540	-	610	-	2.8%	191		42,899	18,987	0.2
Dominica	22 Mar 2020	22-Sep-21	3,197	-	13	-	0.4%	4,452		23,615	21,009	29.1
Grenada	22 Mar 2020	25-Sep-21	4,829	-	116	-	2.4%	4,311		30,783	20,827	18.4
Belize	23 Mar 2020	24-Sep-21	19,600	-	402	-	2.1%	5,021	1,563	187,270	111,073	27.4
Turks and Caicos Islands	23 Mar 2020	24-Sep-21	2,830	-	22	-	0.8%	7,410		27,446	24,928	63.6
Saint Kitts and Nevis	24 Mar 2020	24-Sep-21	1,835	-	10	-	0.5%	3,474	3,943	25,178	21,920	40.9
British Virgin Islands	25 Mar 2020	08-Sep-21	2,642	-	37	-	1.4%	8,798		18,405	13,824	45.4
Anguilla	26 Mar 2020	24-Sep-21	364	-	1	-	0.3%	2,746		9,498	9,086	60.1
Caribbean Netherlands	01 Apr 2020	25-Sep-21	2,010	-	19	-	0.9%	11,159		19,109	16,736	63.3
Falkland Islands	03 Apr 2020	01-Sep-21	67	-	-	-	0.0%	2,540		2,632	1,775	50.3
Saint Pierre and Miquelon	05 Apr 2020	02-Sep-21	31	-	-	-	0.0%	442				
Saint Barthelemy	25 Jul 2020	24-Sep-21	1,565	-	3	-	0.2%	18,521				
France	24 Jan 2020	26-Sep-21	6,994,319	4,706	116,463	14	1.7%	10,430		50,069,397	43,892,734	65.0
Germany	27 Jan 2020	26-Sep-21	4,221,563	8,349	93,979	21	2.2%	5,078	1,156	56,279,314	53,134,571	63.3
Finland	29 Jan 2020	26-Sep-21	139,405	-	1,062	-	0.8%	2,525	2,313	4,121,156	3,369,044	60.7

EUROPE

Italy	30 Jan 2020	26-Sep-21	4,660,314	3,099	130,697	44	2.8%	7,729	5,031	44,817,914	40,467,497	67.0
Russian Federation	31 Jan 2020	26-Sep-21	7,420,913	22,498	203,900	805	2.7%	5,140	4,489	47,547,409	41,657,347	28.6
Spain	31 Jan 2020	24-Sep-21	4,946,601	-	86,229	-	1.7%	10,508	1,243	37,571,186	36,335,711	77.7
Sweden	31 Jan 2020	24-Sep-21	1,149,407	-	14,781	-	1.3%	11,175		7,123,838	6,481,560	63.8
United Kingdom of Great Britain	31 Jan 2020	26-Sep-21	7,664,230	31,877	136,168	58	1.8%	11,467	14,345	48,699,874	44,692,956	65.5
Belgium	05 Feb 2020	25-Sep-21	1,233,723	-	25,554	-	2.1%	10,743	4,275	8,552,077	8,355,805	71.8
Switzerland	25 Feb 2020	24-Sep-21	833,383	-	11,052	-	1.3%	9,719	4,285	5,447,361	4,695,201	53.9
Austria	25 Feb 2020	26-Sep-21	735,890	1,588	10,969	8	1.5%	8,290	39,762	5,700,529	5,383,037	59.5
Croatia	25 Feb 2020	26-Sep-21	399,891	837	8,595	15	2.1%	9,831	2,780	1,803,468	1,690,798	41.4
Norway	26 Feb 2020	25-Sep-21	186,554	-	850	-	0.5%	3,488	3,484	4,123,472	3,604,749	66.0
Romania	26 Feb 2020	26-Sep-21	1,194,106	6,333	36,341	111	3.0%	6,169	2,625	5,419,397	5,310,948	27.8
Estonia	26 Feb 2020	26-Sep-21	153,536	465	1,344	1	0.9%	11,574	5,289	753,777	600,661	45.3
Georgia	26 Feb 2020	26-Sep-21	606,492	1,132	8,817	30	1.5%	16,302	7,983	967,441	762,231	19.2
North Macedonia	26 Feb 2020	26-Sep-21	189,887	336	6,594	17	3.5%	9,114	3,349	778,409	703,878	33.8
Greece	26 Feb 2020	26-Sep-21	645,969	1,100	14,679	24	2.3%	6,028	19,820	6,417,065	6,055,656	58.4
Denmark	27 Feb 2020	26-Sep-21	357,037	353	2,642	2	0.7%	6,136	6,302	4,448,856	4,351,629	74.9
San Marino	27 Feb 2020	20-Sep-21	5,419	-	90	-	1.7%	16,004		24,422	24,422	71.8
Lithuania	27 Feb 2020	26-Sep-21	325,606	1,277	4,913	17	1.5%	11,684	6,171	1,720,488	1,618,887	60.2
Netherlands	27 Feb 2020	26-Sep-21	1,996,498	1,597	18,150	1	0.9%	11,519	497	12,116,976	10,962,160	63.8
Azerbaijan	27 Feb 2020	26-Sep-21	480,843	1,029	6,457	24	1.3%	4,797	1,374	4,700,096	3,593,494	35.2
Belarus	28 Feb 2020	26-Sep-21	530,203	1,974	4,092	11	0.8%	5,601	2,891	1,877,399	1,512,121	16.0
Iceland	28 Feb 2020	24-Sep-21	11,632	-	33	-	0.3%	3,219	4,280	281,440	275,493	80.2
Ireland	28 Feb 2020	26-Sep-21	384,677	1,459	5,209	-	1.4%	7,785	5,591	3,761,574	3,650,824	73.3
Monaco	29 Feb 2020	25-Sep-21	3,303	-	33	-	1.0%	8,477		26,672	23,308	59.0
Czech Republic	01 Mar 2020	26-Sep-21	1,689,364	411	30,453	1	1.8%	15,833		6,067,450	5,934,653	55.3
Luxembourg	01 Mar 2020	24-Sep-21	77,762	-	835	-	1.1%	12,544	5,658	414,577	399,522	62.9
Armenia	01 Mar 2020	26-Sep-21	258,545	925	5,251	12	2.0%	8,741	1,937	237,454	129,325	4.4
Latvia	02 Mar 2020	26-Sep-21	154,786	567	2,684	2	1.7%	8,092	-	894,490	816,629	43.7
Portugal	02 Mar 2020	26-Sep-21	1,066,945	599	17,954	2	1.7%	10,390	5,383	8,918,723	8,602,244	84.6

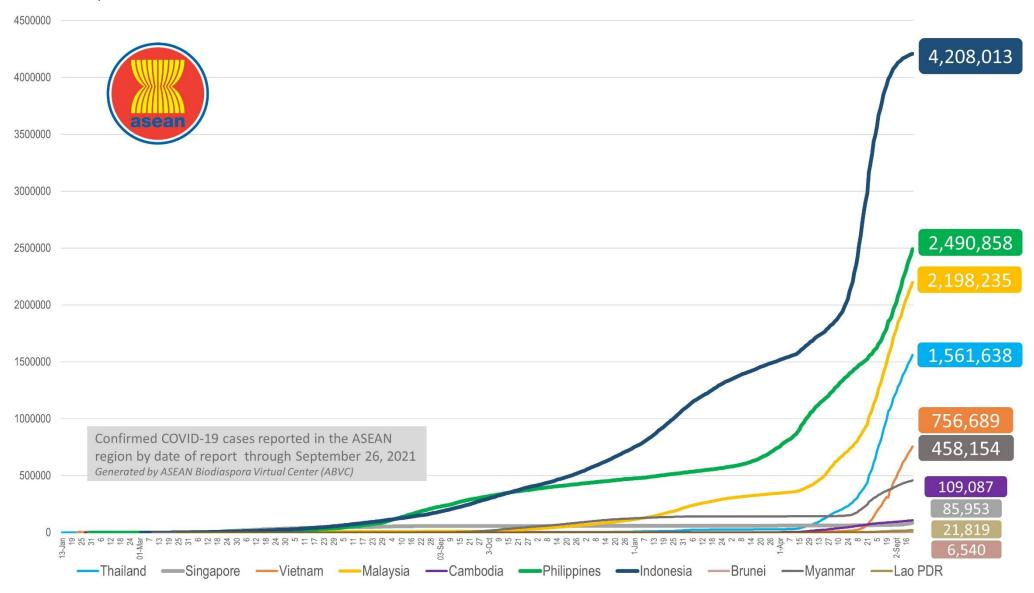
	Andorra	02 Mar 2020	24-Sep-21	15,167	-	130	-	0.9%	19,661	2,762	51,599	41,831	54.1
	Liechtenstein	03 Mar 2020	24-Sep-21	3,439	-	60	-	1.7%	9,045	5,076	24,341	22,563	59.0
	Ukraine	03 Mar 2020	26-Sep-21	2,392,397	4,647	55,626	69	2.3%	5,390	822	6,759,689	5,443,521	12.5
	Slovenia	04 Mar 2020	26-Sep-21	289,669	444	4,537	6	1.6%	13,873	2,823	1,114,247	988,067	47.5
	Hungary	04 Mar 2020	24-Sep-21	820,078	-	30,151	-	3.7%	8,394	1,835	5,873,523	5,615,273	58.3
	Poland	04 Mar 2020	26-Sep-21	2,903,234	643	75,572	1	2.6%	7,646	1,081	19,752,578	19,367,855	51.2
	Faroe Islands	04 Mar 2020	26-Sep-21	1,122	7	2	-	0.2%	2,305		37,886	35,986	73.4
	Bosnia and Herzegovina	05 Mar 2020	24-Sep-21	230,801	-	10,422	-	4.5%	6,992	1,180	634,063	426,082	13.1
	Gibraltar	05 Mar 2020	26-Sep-21	5,514	4	97	-	1.8%	16,362		39,872	39,463	117.1
	Slovakia	06 Mar 2020	26-Sep-21	408,488	689	12,596	-	3.1%	7,490	5,072	2,432,865	2,240,682	41.0
	Serbia	06 Mar 2020	26-Sep-21	911,066	5,389	8,051	43	0.9%	13,118	3,701	3,018,918	2,880,984	42.3
	Vatican City	06 Mar 2020	17-Oct-20	27	-	-	-	0.0%	2,932				
	Malta	07 Mar 2020	26-Sep-21	37,090	13	457	-	1.2%	7,379	-	420,132	419,919	81.6
	Moldova	07 Mar 2020	26-Sep-21	289,025	648	6,695	16	2.3%	10,875	4,078	561,055	769,140	19.1
	Bulgaria	08 Mar 2020	26-Sep-21	492,861	496	20,489	40	4.2%	7,065	4,067	1,089,066	1,307,993	19.0
	Albania	09 Mar 2020	26-Sep-21	167,893	539	2,640	11	1.6%	5,882	-	929,624	754,020	26.3
	Cyprus	09 Mar 2020	25-Sep-21	117,967	-	552	-	0.5%	9,842	51,479	592,694	547,741	61.7
	Channel Islands	09 Mar 2020	24-Sep-21	1,554	-	21	-	1.4%	2,382		32,969	13,618	20.3
	Jersey	10 Mar 2020	24-Sep-21	9,912	-	78	-	0.8%	10,915		76,998	73,893	73.1
	Kazakhstan	13 Mar 2020	26-Sep-21	877,112	2,192	11,035	36	1.3%	4,738	-	7,483,978	6,369,022	33.5
	Kosovo	13 Mar 2020	24-Sep-21	159,578	-	2,909	-	1.8%	8,894				
	Uzbekistan	15 Mar 2020	26-Sep-21	172,090	502	1,222	4	0.7%	512		9,787,973	3,700,000	10.9
	Greenland	16 Mar 2020	25-Sep-21	565	-	-	-	0.0%	1,005		41,196	36,626	64.4
	Montenegro	17 Mar 2020	26-Sep-21	129,648	363	1,895	3	1.5%	20,839		236,626	208,612	33.2
	Kyrgyztan	18 Mar 2020	26-Sep-21	178,258	56	2,600	1	1.5%	2,761		803,094	593,266	9.0
	Isle of Man	19 Mar 2020	25-Sep-21	7,364	-	51	-	0.7%	8,706		65,461	63,841	74.8
	Tajikistan	30 Apr 2020	13-Sep-21	17,084	-	124	-	0.7%	183		2,307,140	1,565,281	16.1
MIDDLE EAST	UAE	29 Jan 2020	26-Sep-21	734,894	298	2,090	1	0.3%	7,522	35,624	9,227,821	8,169,539	81.8
	Iran	19 Feb 2020	26-Sep-21	5,533,520	13,792	119,360	278	2.2%	6,674	1,459	29,526,662	13,961,491	16.4
	Israel	21 Feb 2020	26-Sep-21	1,265,845	2,900	7,675	26	0.6%	13,982	16,424	6,085,965	5,611,185	63.8
	Lebanon	21 Feb 2020	26-Sep-21	622,235	500	8,286	9	1.3%	9,076	-	1,550,755	1,259,268	18.6
	Kuwait	24 Feb 2020	26-Sep-21	411,484	37	2,446	1	0.6%	9,781	4,260	2,668,082	923,307	21.3

303,639 6,103 Oman 24 Feb 2020 25-Sep-21 4.095 1.3% 2.810.262 1.826.224 35.0 26-Sep-21 274,814 69 1,389 0.5% 16,745 1.163.222 1,109,912 63.5 **Bahrain** 24 Feb 2020 11.051 26-Sep-21 1,993,767 2,139 22,110 1.1% 5,072 793 4,585,095 24 Feb 2020 38 2,486,604 6.0 Iraq Qatar 29 Feb 2020 26-Sep-21 236,298 67 605 1 0.3% 8,344 1,679 2,360,308 2,218,292 75.7 Saudi Arabia 02 Mar 2020 26-Sep-21 546,926 44 8,699 5 1.6% 1,596 1,456 23.228.976 18.261.707 51.7 819,783 987 10.680 11 1.3% 8,115 3,668,113 3,235,830 31.5 Jordan 02 Mar 2020 26-Sep-21 3,350 05 Mar 2020 26-Sep-21 4,293 7 1.0% 9,116 1,347,092 12.5 **Palestine** 427,102 1.069 654,315 26-Sep-21 32,973 2,207 9 193 285,087 Syria 22 Mar 2020 393 6.7% 248,862 1.4 Yemen 10 Apr 2020 26-Sep-21 8,934 43 1,694 12 19.0% 31 308,025 14,909 0.1 **AFRICA** Egypt 14 Feb 2020 25-Sep-21 300,945 -17,149 5.7% 300 8,709,333 5,099,465 4.9 Algeria 25 Feb 2020 26-Sep-21 202,722 148 5,777 10 2.8% 471 5,815,039 4,174,623 9.4 28 Feb 2020 24-Sep-21 203,991 2,671 1.3% 102 27 4,474,172 1,780,853 8.0 Nigeria _ _ Tunisia 02 Mar 2020 26-Sep-21 704,914 1.182 24.732 27 3.5% 6.028 1,221 4.761.259 3,387,656 28.4 Morocco 02 Mar 2020 26-Sep-21 929,305 734 14,167 35 1.5% 2,548 582 21,580,332 17,943,587 48.1 Senegal 02 Mar 2020 26-Sep-21 73,742 14 1,855 2.5% 453 126 1,219,834 564,998 3.3 13.9 South Africa 05 Mar 2020 26-Sep-21 2,896,943 967 87,052 51 3.0% 4,947 718 12,136,460 8,362,232 Cameroon 06 Mar 2020 15-Sep-21 85,414 1,368 1.6% 330 376,195 83,202 0.3 06 Mar 2020 26-Sep-21 25,218 55 226 4 0.9% 312 217 445,041 387,781 4.6 Togo **Burkina Faso** 09 Mar 2020 26-Sep-21 14,172 41 180 1.3% 70 234,490 168,141 8.0 **Democratic** Republic of 10 Mar 2020 24-Sep-21 56,617 1,083 1.9% 65 97,328 37,532 0.0 Congo 59,778 593 232 152 1,193,877 11 Mar 2020 25-Sep-21 1.0% 273,400 1.0 **Ivory Coast** Reunion 11 Mar 2020 21-Sep-21 53.241 363 0.7% 6.853 Ghana 13 Mar 2020 22-Sep-21 126,621 1,146 0.9% 416 865,422 758,160 2.4 Guinea 30,348 377 1.2% 238 1,068,831 485,838 3.6 13 Mar 2020 23-Sep-21 Gabon 13 Mar 2020 24-Sep-21 29,126 178 0.6% 1.341 2.170 100,884 76,508 3.4 Sudan 13 Mar 2020 24-Sep-21 38,201 2.894 7.6% 89 649,062 581,846 1.3 _ 13 Mar 2020 26-Sep-21 248,461 69 5,102 2.1% 473 2,672,861 881,563 1.6 Kenya 6 Ethiopia 341,714 869 32 1.6% 305 84 2,751,057 0.6 13 Mar 2020 26-Sep-21 5,401 742,413 Central African 14 Mar 2020 24-Sep-21 11,371 100 0.9% 240 140,492 9,901 0.2 Republic 23-Sep-21 0.5% 71,091 71.9 **Sevchelles** 14 Mar 2020 21,257 115 21,774 77,311 Rwanda 14 Mar 2020 26-Sep-21 96,839 112 1,252 4 1.3% 767 1,181 1,968,873 1,440,597 10.9 Namibia 14 Mar 2020 24-Sep-21 127,227 3.492 2.7% 5,100 546 248,269 159,233 6.2 **Swaziland** 14 Mar 2020 24-Sep-21 45,701 1,210 2.6% 3.980 206,478 199,621 17.0 768 2.1% 791 0.5 Mauritania 14 Mar 2020 25-Sep-21 35,819 311,544 21,545 20,219 178 0.9% 12,713 Mayotte 14 Mar 2020 24-Sep-21 **Eauatorial** 15 Mar 2020 11,806 142 1.2% 871 793 219.233 162,602 11.2 22-Sep-21 Guinea Republic of 15 Mar 2020 23-Sep-21 191 1.4% 262 2.0 14.113 215,561 114,344 Congo

24-Sep-21 26-Sep-21 25-Sep-21 23-Sep-21 20-Sep-21 20-Sep-21 21-Sep-21 25-Sep-21 24-Sep-21 25-Sep-21 25-Sep-21 25-Sep-21 26-Aug-21	54,280 150,530 336,980 6,099 15,163 176,427 6,393 17,475 61,475 11,926 3,338 4,112 14,395	- 36 - - 10 - - - - -	1,471 1,909 4,606 135 547 2,360 121 14 2,272 128 49 147 403	- - - - - - - - -	2.7% 1.3% 1.4% 2.2% 3.6% 1.3% 1.9% 0.1% 3.7% 1.1% 1.5% 3.6% 2.8%	171 496 4,972 318 77 7,658 82 152 330 108 1,552 483 677		1,836,547 1,903,730 1,334,670 87,231 311,376 380,093 181,065 772,276 72,173 55,036 174,765 249,173	983,587 1,740,693 166,952 7,484 86,477 226,606 40,045 483,685 28,448 18,187 162,098 238,727	2.9 5.4 2.4 0.4 0.5 0.5 2.5 0.3 8.1 18.2
24-Sep-21 26-Sep-21 25-Sep-21 23-Sep-21 26-Sep-21 20-Sep-21 21-Sep-21 24-Sep-21 24-Sep-21 25-Sep-21	150,530 336,980 6,099 15,163 176,427 6,393 17,475 61,475 11,926	- - 10 - -	1,909 4,606 135 547 2,360 121 14 2,272 128	- - - - - -	1.3% 1.4% 2.2% 3.6% 1.3% 1.9% 0.1% 3.7% 1.1% 1.5%	496 4,972 318 77 7,658 82 152 330 108		1,903,730 1,334,670 87,231 311,376 380,093 181,065 772,276 72,173 55,036	1,740,693 166,952 7,484 86,477 226,606 40,045 483,685 28,448 18,187	5.4 2.4 0.4 0.4 9.5 0.5 2.5 0.3 8.1
24-Sep-21 26-Sep-21 25-Sep-21 23-Sep-21 26-Sep-21 20-Sep-21 21-Sep-21 25-Sep-21 24-Sep-21	150,530 336,980 6,099 15,163 176,427 6,393 17,475 61,475	- - 10 - -	1,909 4,606 135 547 2,360 121 14 2,272	- - - - -	1.3% 1.4% 2.2% 3.6% 1.3% 1.9% 0.1% 3.7%	496 4,972 318 77 7,658 82 152 330		1,903,730 1,334,670 87,231 311,376 380,093 181,065	1,740,693 166,952 7,484 86,477 226,606 40,045	5.4 2.4 0.4 0.4 9.5 0.5
24-Sep-21 26-Sep-21 25-Sep-21 23-Sep-21 26-Sep-21 20-Sep-21 21-Sep-21 25-Sep-21	150,530 336,980 6,099 15,163 176,427 6,393 17,475	- - 10 - -	1,909 4,606 135 547 2,360 121 14	- - - -	1.3% 1.4% 2.2% 3.6% 1.3% 1.9% 0.1%	496 4,972 318 77 7,658 82 152	-	1,903,730 1,334,670 87,231 311,376 380,093 181,065	1,740,693 166,952 7,484 86,477 226,606 40,045	5.4 2.4 0.4 0.4 9.5 0.5
24-Sep-21 26-Sep-21 25-Sep-21 23-Sep-21 26-Sep-21 20-Sep-21 21-Sep-21	150,530 336,980 6,099 15,163 176,427 6,393	- - 10 - -	1,909 4,606 135 547 2,360 121	- - - -	1.3% 1.4% 2.2% 3.6% 1.3%	496 4,972 318 77 7,658 82	2	1,903,730 1,334,670 87,231 311,376 380,093	1,740,693 166,952 7,484 86,477 226,606	5.4 2.4 0.4 0.4 9.5
24-Sep-21 26-Sep-21 25-Sep-21 23-Sep-21 26-Sep-21 20-Sep-21	150,530 336,980 6,099 15,163 176,427	-	1,909 4,606 135 547 2,360	- - -	1.3% 1.4% 2.2% 3.6% 1.3%	496 4,972 318 77 7,658	2	1,903,730 1,334,670 87,231 311,376 380,093	1,740,693 166,952 7,484 86,477 226,606	5.4 2.4 0.4 0.4 9.5
24-Sep-21 26-Sep-21 25-Sep-21 23-Sep-21 26-Sep-21	150,530 336,980 6,099 15,163	-	1,909 4,606 135 547	- - -	1.3% 1.4% 2.2% 3.6%	496 4,972 318 77	2	1,903,730 1,334,670 87,231 311,376	1,740,693 166,952 7,484 86,477	5.4 2.4 0.4 0.4
24-Sep-21 26-Sep-21 25-Sep-21 23-Sep-21	150,530 336,980 6,099	-	1,909 4,606 135	- - - -	1.3% 1.4% 2.2%	496 4,972 318	2	1,903,730 1,334,670 87,231	1,740,693 166,952 7,484	5.4 2.4 0.4
24-Sep-21 26-Sep-21 25-Sep-21	150,530 336,980	- 36 - -	1,909 4,606	- - -	1.3% 1.4%	496 4,972	2	1,903,730 1,334,670	1,740,693 166,952	5.4 2.4
24-Sep-21 26-Sep-21	150,530	- 36 -	1,909	- - -	1.3%	496	2	1,903,730	1,740,693	5.4
24-Sep-21		36					2			
	54,280	-	1,471	-	2.7%	171		1,836,547	983,587	2.9
25-Sep-21	6,694	-	42	-	0.6%	189				
24-Sep-21	123,181	-	3,145	-	2.6%	278	70	1,643,067	415,486	0.9
13-Sep-21	42,898	-	958	-	2.2%	159	-	197,001	184,632	0.7
25-Sep-21	37,400	-	334	-	0.9%	6,801		282,236	119,839	21.3
26-Sep-21	129,625	120	4,604	1	3.6%	885	344	3,030,042	2,188,630	14.5
23-Sep-21	5,031	-	174	-	3.5%	32		98,213	24,839	0.2
23-Sep-21	5,973	-	201	-	3.4%	26		404,246	87,492	0.4
23-Sep-21	12,253	-	162	-	1.3%	1,259		41,142	26,087	2.6
25-Sep-21	15,161	-	71	-	0.5%	1,198		846,158	787,794	61.9
26-Sep-21	208,857	28	3,646	1	1.7%	1,169	365	311,049	291,947	1.5
21-Sep-21	9,911	-	335	-	3.4%	422	46	179,910	165,785	6.7
25-Sep-21	19,723	-	1,103	-	5.6%	128		249,200	181,599	1.1
TU-AUG-ZT	1,367	-	50	-	3.7%	2		350,000	350,000	0.6
·	5,915	-	283	-	4.8%	120		104,545	27,392	0.5
	20-Sep-21 10-Aug-21 25-Sep-21	20-Sep-21 5,915 10-Aug-21 1,367 25-Sep-21 19,723	20-Sep-21 5,915 - 10-Aug-21 1,367 - 25-Sep-21 19,723 -	20-Sep-21 5,915 - 283 10-Aug-21 1,367 - 50 25-Sep-21 19,723 - 1,103	20-Sep-21 5,915 - 283 - 10-Aug-21 1,367 - 50 - 25-Sep-21 19,723 - 1,103 -	20-Sep-21 5,915 - 283 - 4.8% 10-Aug-21 1,367 - 50 - 3.7% 25-Sep-21 19,723 - 1,103 - 5.6%	10-Aug-21 1,367 - 50 - 3.7% 2 25-Sep-21 19,723 - 1,103 - 5.6% 128	20-Sep-21 5,915 - 283 - 4.8% 120 10-Aug-21 1,367 - 50 - 3.7% 2 25-Sep-21 19,723 - 1,103 - 5.6% 128	20-Sep-21 5,915 - 283 - 4.8% 120 104,545 10-Aug-21 1,367 - 50 - 3.7% 2 350,000 25-Sep-21 19,723 - 1,103 - 5.6% 128 249,200	20-Sep-21 5,915 - 283 - 4.8% 120 104,545 27,392 10-Aug-21 1,367 - 50 - 3.7% 2 350,000 350,000 25-Sep-21 19,723 - 1,103 - 5.6% 128 249,200 181,599

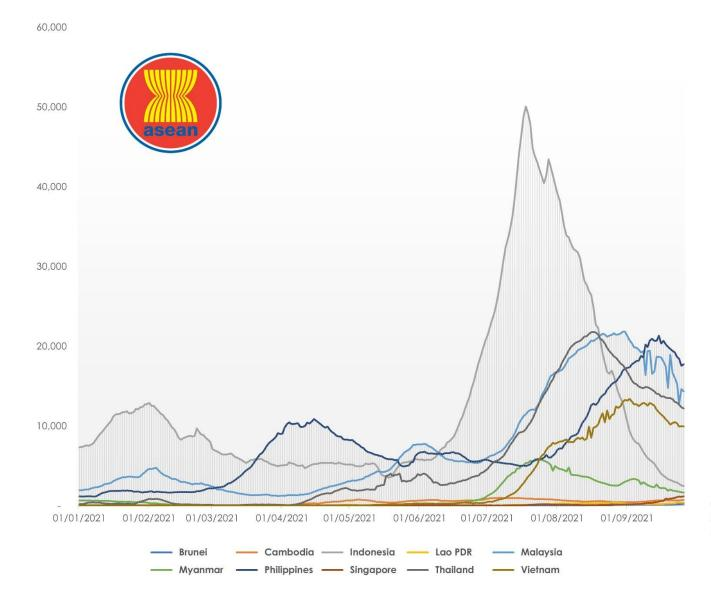
COVID-19 Epi curve among ASEAN Countries

as of 26 September 2021



7-Day Rolling Average of COVID-19 new cases

as of 26 September 2021

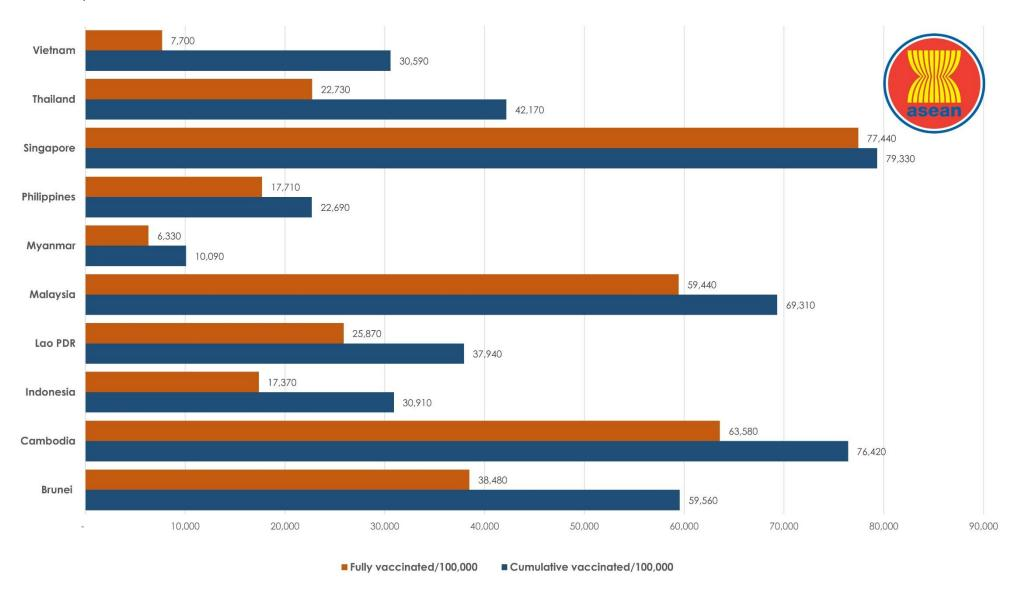


ASEAN Country	New Cases Rate of Change 7-Day Window*	P-value
Brunei	12.964	0.002
Cambodia	8.883	0.049
Indonesia	-130.862	0
Lao PDR	21.464	0.003
Malaysia	-751.694	0.021
Myanmar	-56.719	0
Philippines	-368.332	0
Singapore	50.622	0.001
Thailand	-227.878	0
Vietnam	-72.276	0.092

*Beta coefficient of linear line of best fit; equal to the rate of change in the 7-day rolling average of new cases over the past 7 days (as of September 26, 2021)

COVID-19 Vaccination Status

as of 26 September 2021



Outlook Assessment

as of 25 September 2021

			REQUII	REMENT			
ASEAN MEMBER STATE	population has be at least one dos	of the high-risk en vaccinated with se of a COVID-19 cine.	has a level of imme either recovered have been vacci	ne total population nunity to COVID-19; from COVID-19 or nated with at least OVID-19 vaccine.	Case levels are generally low (a 7-day rolling average number of daily new cases that is <10 cases per 100,000, with each day's past-14-day test positivity is consistently <5%).		
	% of High risk population with one dose	Projected Completion Date (moderate case scenario)	% of Total population with one dose	Projected Completion Date (moderate case scenario)	Daily cases/ 100,000	Test positivity last 14 days	
Brunei	>80.0	Aug 2021	59.9		43.818		
Cambodia	>80.0	Jun 2021	>80.1	Aug 2021	4.138	4.1	
Indonesia	>80.0	Aug 2021	33.7	Jan 2022	0.936	2.1	
Lao PDR	> 80.0	Aug 2021	41.6	Dec 2021	4.515	6.0	
Malaysia	>80.0	Jul 2021	71.7	Sep 2021	45.721		
Myanmar	19.2	-	11.2	Sept 2022	3.106	9.2	
Philippines	>80.0	Sept 2021	26.0		16.211	27.6	
Singapore	>80.0	May 2021	>80.3	Jul 2021	19.331	1.0	
Thailand	>80.0	Sept 2021	44.0	Nov 2021	17.724	27.6	
Vietnam	73.7	Oct 2021	32.9	Nov 2021	10.316	4.9	

