COVID-19 Situational Report in the ASEAN Region

ASEAN BioDiaspora Virtual Center (ABVC)

as of October 15, 2021



COVID-19: Highlights and Situation Overview

Global Update

- Worldwide, there have been over 240 million cases and over 4 million deaths attributed to COVID-19.
- The World Health Organization (WHO) announced a team of scientists it wants to investigate new pathogens and preventing future pandemics plus reviving the stalled probe into COVID-19's origins. The group of 26 experts will be in-charged with producing a new global framework for studies into the origins of emerging pathogens of epidemic and pandemic potential and their responsibility includes SARS-CoV-2, the virus that causes COVID-19 disease. The 26 members that the WHO has put forward were chosen from a field of more than 700 applications and are drawn from a range of scientific disciplines. And the team the WHO has named were subjected to a two-week public consultation. These include Christian Drosten, the head of Berlin's Institute of Virology; Yungui Yang of the Beijing Institute of Genomics; Jean-Claude Manuguerra of France's Institut Pasteur; and Inger Damon from the US Centers for Disease Control and Prevention. Several of the experts were on the joint WHO-China scientific mission investigating the origins of COVID-19: Vladimir Dedkov, Farag Elmoubasher, Thea Fischer, Marion Koopmans, Hung Nguyen and John Watson. The terms of reference say the group must give the WHO an independent evaluation of all available scientific and technical findings from global studies on the origins of COVID-19. It must also advise the UN health agency on developing, monitoring and supporting the next series of studies into the origins of the virus. That could include "rapid advice" on the WHO's operational plans to implement the next series of studies into the pandemic's origins, and advice on additional studies.

Regional Update

• Brunei's Prime Minister's Office announced that the Operasi Pulih (Recovery Operation) control measures will be extended for another 14 days starting October 18 until October 31. The extension aims to ensure that the well-being of all parties will continue to be safeguarded by reducing movement to minimize the spread of the pandemic in the country. In addition, penalty will also be imposed on companies whose workers have been found leaving home during the Operasi Pulih period of 8pm to 4am without a valid authorization letter for each offense.

Vaccine Update

- Cambodia received a new batch of two million doses of China-donated Sinovac COVID-19 vaccine on Thursday night (October 14). As
 of October 14, Cambodia has received a total of 37.6 million doses of COVId-19 vaccines from three sources through bilateral
 procurement, the World Health Organization (WHO)'s COVAX Facility, and donations. A total of 28.5 million doses were Sinovac and
 Sinopharm vaccines purchased from China, and 6.3 million doses were donated by China to Cambodia. Cambodia launched its COVID19 vaccination drive in February and as of October 13, the country had administered at least one dose of COVID-19 vaccines to 13.5
 million individuals or 84.6% of its 16-million population. 12.1 million of which, or 75.8% of the population, had been fully vaccinated with
 both required shots while 1.14 million, or 7.17%, had received a booster dose.
- Malaysia's Special Committee on COVID-19 Vaccine Supply (JKJAV) reported that a total of 21,355,550 individuals or 91.2% of the adult population in Malaysia have completed their COVID-19 vaccination as of October 14. Based on the Health Ministry's data on the CovidNow portal, 95% of the adult population or 22,247,174 individuals have received at least one dose of the vaccine. On October 14

alone, a total of 206,418 doses of the vaccine were dispensed which involved both the adult and the adolescent populations. This brings the total number of doses administered under the National COVID-19 Immunization Programme (NIP) to 46,458,672 since February 24. Meanwhile, for teenagers aged 12 to 17 years, a total of 551,972 individuals or 17.5% have completed the vaccination, while 76.7% or 2,416,010 others have received at least the first dose of the vaccine since the NIP programme for the group was launched on September 8.

- Philippines' government is planning to heed the recommendations of the WHO on providing third COVID-19 vaccine doses to senior citizens who have received Sinovac and Sinopharm shots, and immunocompromised people who had their primary series of vaccines. Department of Health's authority said on October 15 (Friday) that the government's All Experts Group agreed with the recommendations of WHO, but noted that a proper process should be observed before third doses can be provided. To date, Philippines has administered over 50 million doses of COVID-19 vaccines wherein more than 23.7 million people have been fully vaccinated. Meanwhile, COVID-19 vaccination of minors aged 12-17 with comorbidities has kicked off today (October 15) and will be expanded to all local government units (LGUs) in Metro Manila starting next week. At present, only patients from the eight pilot hospitals will be vaccinated against COVID-19, but once the inoculation is expanded, walk-ins may be already allowed. Minors must present their medical certificates, IDs, and other required documents.
- Vietnam's Ministry of Health has approved the vaccination against COVID-19 for children between 12 and 17 years old in the country. According to a circular released by the ministry October 14, local authorities are allowed to start with vaccinating children 16-17 years old before other younger age groups based on the local vaccine supply and COVID-19 situation. The vaccines to be used will be those approved by local health authorities for children's inoculation without disclosing more information about the vaccines to be involved. Localities can immediately kick off the vaccination campaign for children if they are well prepared, the circular said. According to the Health Ministry, nearly 57.5 million doses of the COVID-19 vaccine, including over 16.8 million second doses, have been administered in adults across the country. In addition, 560,000 doses of COVID-19 AstraZeneca vaccines shared by three European countries has arrived in the country on October 14. The vaccine batch comprises of 100,000 doses donated by the Government of Slovakia, 60,000 doses gifted by the Government of Croatia, and 400,000 doses that the Government of Hungary has agreed to transfer to Vietnam under a non-profit mechanism. Together with the vaccines, 12.5 tonnes of medical supplies worth US\$380,000, including 2 million syringes, 19,000 antigen rapid test kits, 300,000 N95 masks, and 25,000 medical-grade masks donated by the Vietnamese community in Hungary arrived in the country to aid the country's pandemic response.

Travel Advisories (new update/s)

- Malaysia: The government is planning to open the country's borders to fully-vaccinated international travellers from selected countries without the need for quarantine. The National Recovery Council chairman said that this consideration would be based upon mutual recognition of vaccine certificates as practiced by several countries.
- Indonesia: The Office of the Coordinating Maritime Affairs and Investment announced that Bali and the Riau Islands may accept international flights under certain conditions from 19 countries with low COVID-19 positivity rates and caseloads. The eligible countries are Saudi Arabia, the United Arab Emirates, New Zealand, Kuwait, Bahrain, Qatar, China, India, Japan, South Korea, Liechtenstein, Italy, France, Portugal, Spain, Sweden, Poland, Hungary and Norway. are required to quarantine for five days, show evidence of having received at least two vaccine doses, provided a negative PCR test result and had health insurance that covers COVID-19 treatment

abroad, among other requirements. Specific requirements are regulated under COVID-19 task force decree No. 14/2021 and circular letter No. 20/2021, both of which were issued on Wednesday.

- Thailand: Thailand's COVID-19 task force approved a plan to end quarantine for vaccinated travellers from some countries starting next month. According to the spokesperson for the Center for COVID-19 Situation Administration (CCSA) October 14 (Thursday), air travellers from the US, UK, China, Germany and Singapore will be exempted from quarantine on arrival starting November 1. The panel's approval was less than the 10 nations targeted by Prime Minister earlier this week, but it may add more countries to the list after evaluation. Starting from November 1, the country is also set to expand its reopening programme, modeled after the "Phuket Sandbox," to cover 17 provinces with high inoculation rates including Bangkok. Meanwhile, vaccinated travelers from countries not included in the quarantine-free list who arrive in these regions won't have to isolate themselves, provided that they don't travel to other parts of Thailand for at least one week. Thailand will also replace the issuance of "Certificate of Entry" (CoE) with "Thailand Pass" to shorten the travel documentation process for visitors entering the kingdom starting November 1. Thailand's Foreign Ministry spokesperson said that "Thailand Pass" is a webbased system where travellers entering the kingdom only need to fill in their information and upload related documents before traveling.
- Vietnam: Da Nang will carry out two-phased pilot plan to welcome international travellers starting November. The plan targets commercial visitors and overseas Vietnamese entering Vietnam for business or visiting relatives, with focus on the markets of Russia and the Republic of Korea.

Cases and Deaths as of 14 October 2021

- As of 14 October 2021 (2PM, GMT+8), worldwide, there were 240,209,389 confirmed cases, including 4,893,362 deaths. Globally, Case Fatality Rate (CFR) was 2.0.
- In **China**, there were **125,123** confirmed cases with **5,695** deaths, including deaths in Hong Kong (213) and Taiwan (846). Confirmed cases in China include confirmed cases in Hong Kong (12,276), Macau (77), and Taiwan (16,313). CFR was **4.6**.
- 12,635,443 confirmed cases of COVID-19 have been reported in the ASEAN region with a total of 270,257 deaths, with a CFR of 2.1.

REGION	COUNTRY	FIRST CONFIRMED CASE(S)	LATEST REPORT ON CONFIRMED CASE(S)	TOTAL CONFIRMED CASES	NEW CASES (7-DAY ROLLING AVERAGE)	TOTAL DEATHS	NEW DEATHS (7-DAY ROLLING AVERAGE)	CASE FATALITY RATE	CUMULATIVE CASES/ 100,000	NUMBER OF TESTS LAST 14 DAYS/ 100,000	CUMULATIVE VACCINATED	CUMULATIVE FULLY VACCINATED	FULLY VACCINATED / 100
ASEAN	Brunei	10-Mar-20	13-Oct-21	9,665	193 (216)	67	3 (1)	0.7%	2,231		330,410	211,609	47.9
REGION	Cambodia	27-Jan-20	13-Oct-21	115,607	272 (240)	2,559	15 (18)	2.2%	701	-	13,510,285	11,724,361	69.2
	Indonesia	02-Mar-20	13-Oct-21	4,231,046	1,233 (1,136)	142,811	48 (57)	3.4%	1,563	-	101,362,894	58,405,580	21.1
	Lao PDR	24-Mar-20	13-Oct-21	29,964	566 (500)	35	2 (2)	0.1%	418	760	2,983,763	2,080,368	28.2
	Malaysia	25-Jan-20	12-Oct-21	2,353,579	- (7,106)	27,525	- (78)	1.2%	7,366	-	24,569,436	21,591,116	65.9
	Myanmar	23-Mar-20	13-Oct-21	482,803	1,573 (1,397)	18,222	34 (32)	3.8%	893	141	8,390,746	3,872,956	7.1
	Philippines	30-Jan-20	13-Oct-21	2,690,455	7,083 (9,648)	40,069	173 (177)	1.5%	2,488	576	25,195,827	23,538,103	21.2
	Singapore	23-Jan-20	13-Oct-21	132,205	2,976 (3,200)	183	11 (8)	0.1%	2,318	15,357	4,720,530	4,609,459	78.2
	Thailand	13-Jan-20	13-Oct-21	1,740,428	10,064 (10,476)	17,917	82 (87)	1.0%	2,500	662	34,782,627	23,055,555	33.0
	Vietnam	23-Jan-20	13-Oct-21	849,691	3,461 (3,858)	20,869	106 (110)	2.5%	881	830	39,088,086	16,141,038	16.4
				240,209,389	330,698	4,893,352	5,153	2.0%					

• 227,448,823 confirmed cases of COVID-19 have been reported in 222 countries/states (other than China, Hong Kong, Taiwan, Macau, and ASEAN countries):

REGION	COUNTRY	FIRST CONFIRMED CASE(S)	LATEST REPORT ON CONFIRMED CASE(S)	TOTAL CONFIRMED CASES	NEW CASES	TOTAL DEATHS	NEW DEATHS	CASE FATALITY RATE	CUMULATIVE CASES/ 100,000	NUMBER OF TESTS LAST 14 DAYS/ 100,000	CUMULATIVE IMMUNIZED	CUMULATIVE FULLY VACCINATED	FULLY VACCINATED/ 100
ASIA	Japan	16 Jan 2020	13-Oct-21	1,713,334	604	17,955	31	1.0%	1,357	536	94,051,403	82,829,761	65.7
PACIFIC	South Korea	20 Jan 2020	13-Oct-21	335,742	1,579	2,605	11	0.8%	649	723	40,125,204	31,208,900	60.8
	Nepal	24 Jan 2020	13-Oct-21	803,878	326	11,261	4	1.4%	2,810	210	8,381,727	6,468,775	21.8
	Australia	25 Jan 2020	13-Oct-21	133,444	2,029	1,478	17	1.1%	520	9,014	17,914,026	13,444,583	52.1
	Sri Lanka	27 Jan 2020	12-Oct-21	527,735	-	13,377	-	2.5%	2,420	372	14,716,712	12,480,870	58.1
	India	30 Jan 2020	13-Oct-21	34,019,680	19,180	451,469	249	1.3%	2,490	1,184	688,686,928	272,652,701	19.6
	Afghanistan	24 Feb 2020	13-Oct-21	155,627	28	7,234	4	4.6%	409		828,601	430,744	1.1
	Pakistan	26 Feb 2020	13-Oct-21	1,260,669	1,021	28,173	21	2.2%	582	286	64,947,702	34,809,848	15.5
	New Zealand	28 Feb 2020	13-Oct-21	4,759	55	28	-	0.6%	97	5,231	3,480,716	2,494,557	51.3
	Bhutan	05 Mar 2020	13-Oct-21	2,615	2	3	-	0.1%	343	1,620	584,977	498,294	63.9
	Maldives	07 Mar 2020	13-Oct-21	85,838	106	237	2	0.3%	16,167	5,263	393,133	346,781	63.8
	Bangladesh	08 Mar 2020	12-Oct-21	1,563,501	-	27,713	-	1.8%	959	139	36,897,472	18,382,350	11.1
	Mongolia	10 Mar 2020	13-Oct-21	330,869	2,565	1,482	17	0.4%	10,259	2,874	2,253,082	2,134,545	64.1
	Turkey	10 Mar 2020	13-Oct-21	7,540,223	31,248	66,841	236	0.9%	9,038	5,095	54,624,841	46,617,072	54.8
	French Polynesia	12 Mar 2020	12-Oct-21	46,618	-	629	-	1.3%	16,692		154,058	144,124	51.0
	Guam	15 Mar 2020	12-Oct-21	16,461	-	217	-	1.3%	9,840		129,408	116,638	70.4
	New Caledonia	17 Mar 2020	13-Oct-21	9,665	248	225	16	2.3%	3,358		163,236	123,577	42.9
	Fiji	18 Mar 2020	11-Oct-21	51,535	-	653	-	1.3%	5,791	-	594,872	496,091	54.9
	Papua New Guinea	21 Mar 2020	12-Oct-21	23,629	-	261	-	1.1%	269	-	133,741	61,221	0.7
	Timor Leste	21 Mar 2020	13-Oct-21	19,690	9	119	-	0.6%	1,523	1,141	468,339	293,317	21.8
	Northern Mariana Islands	28 Mar 2020	28-May-21	183	-	2	-	1.1%	320		36,007	34,467	60.6
	North Korea	24 Jul 2020	25-Jul-20	1	-	-	-	0.0%	0				

	Solomon Islands	03 Oct 2020	16-Apr-21	20	-	-	-	0.0%	3		113,423	28,497	4.1
	Wallis et Futuna	17 Oct 2020	06-May-21	445	-	7	-	1.6%	2,777		5,749	5,260	47.4
	Marshall Islands	26 Oct 2020	17-Nov-20	4	-	-	-	0.0%	7		23,046	20,069	34.4
	Vanuatu	11 Nov 2020	21-Apr-21	4	-	1	-	25.0%	1		59,215	28,368	9.0
	Samoa	18 Nov 2020	12-Feb-21	3	-	-	-	0.0%	2		114,698	57,618	28.8
	Micronesia	11 Jan 2021	11-Jan-21	1	-	-	-	0.0%	1		45,252	39,505	38.1
	Palau	31 May 2021	08-Oct-21	8	-	-	-	0.0%	44		17,908	15,625	87.3
MERICAS	USA	21 Jan 2020	13-Oct-21	45,468,917	37,750	738,449	860	1.6%	13,852	3,331	217,403,897	187,714,829	55.8
	Canada	25 Jan 2020	13-Oct-21	1,668,984	1,450	28,325	36	1.7%	4,391	2,555	29,425,814	27,499,597	72.2
	Brazil	26 Feb 2020	12-Oct-21	21,594,660	-	601,660	-	2.8%	10,198	-	154,414,034	99,584,719	46.5
	Mexico	28 Feb 2020	12-Oct-21	3,732,429	-	282,773	-	7.6%	2,926	126	66,900,796	48,874,683	37.5
	Saint Martin	01 Mar 2020	07-Oct-21	3,789	-	55	-	1.5%	9,971				
	Ecuador	01 Mar 2020	11-Oct-21	512,071	-	32,848	-	6.4%	2,947	99	11,563,516	9,978,130	55.8
	Dominican Republic	01 Mar 2020	13-Oct-21	367,379	668	4,077	5	1.1%	3,421	-	6,155,094	4,988,709	45.5
	Chile	03 Mar 2020	13-Oct-21	1,664,725	733	37,578	4	2.3%	8,784	3,660	15,930,096	14,216,164	74.0
	Argentina	03 Mar 2020	12-Oct-21	5,267,339	-	115,547	-	2.2%	11,721	633	30,265,200	23,928,986	52.5
	Peru	05 Mar 2020	12-Oct-21	2,185,355	-	199,727	-	9.1%	6,722	-	16,784,075	12,727,915	38.2
	Costa Rica	06 Mar 2020	12-Oct-21	547,914	-	6,718	-	1.2%	10,855	622	3,525,260	2,395,829	46.6
	Colombia	06 Mar 2020	12-Oct-21	4,974,400	-	126,692	-	2.5%	9,882	1,027	27,885,125	18,593,793	36.3
	French Guiana	06 Mar 2020	12-Oct-21	42,962	-	291	-	0.7%	21,975				
	Martinique	06 Mar 2020	29-Sep-21	41,129	-	608	-	1.5%	9,501				
	Paraguay	07 Mar 2020	12-Oct-21	460,244	-	16,207	-	3.5%	6,533	153	2,838,640	1,998,274	27.7
	Panama	10 Mar 2020	12-Oct-21	469,440	-	7,275	-	1.5%	11,055	878	2,951,452	2,316,857	52.9
	Bolivia	10 Mar 2020	12-Oct-21	504,601	-	18,806	-	3.7%	4,383	149	4,357,421	3,465,762	29.3
	Honduras	11 Mar 2020	12-Oct-21	370,968	-	10,045	-	2.7%	3,806		3,336,972	2,481,005	24.7
	Cuba	11 Mar 2020	13-Oct-21	926,320	2,354	7,956	28	0.9%	8,173	-	9,628,835	6,238,972	55.1
	Guyana	11 Mar 2020	12-Oct-21	33,823	-	848	-	2.5%	4,321		366,190	220,017	27.8
	Jamaica	12 Mar 2020	12-Oct-21	86,456	-	2,034	-	2.4%	2,932	583	553,397	322,796	10.9
	St Vincent and the Grenadines	12 Mar 2020	08-Oct-21	4,096	-	38	-	0.9%	3,704		21,336	13,782	12.4

Saint Lucia	13 Mar 2020	12-Oct-21	12,054	-	231	-	1.9%	6,594		48,051	36,253	19.7
Trinidad and Tobago	13 Mar 2020	12-Oct-21	52,999	-	1,566	-	3.0%	3,799	123	600,766	552,982	39.4
Venezuela	13 Mar 2020	12-Oct-21	385,952	-	4,652	-	1.2%	1,353		9,926,613	6,190,629	21.6
Guatemala	13 Mar 2020	13-Oct-21	583,201	1,703	14,177	59	2.4%	3,512	699	4,883,066	2,845,484	15.6
Uruguay	13 Mar 2020	12-Oct-21	390,234	-	6,064	-	1.6%	11,273	1,734	2,746,283	2,600,236	74.6
Curacao	13 Mar 2020	12-Oct-21	16,837	-	169	-	1.0%	10,688		98,611	90,260	54.8
Puerto Rico	13 Mar 2020	12-Oct-21	182,685	-	3,193	-	1.7%	5,720		2,566,962	2,293,490	71.8
Suriname	13 Mar 2020	12-Oct-21	44,873	-	974	-	2.2%	7,718		238,349	181,049	30.6
Antigua and Barbuda	13 Mar 2020	12-Oct-21	3,772	-	93	-	2.5%	3,884	-	54,435	44,405	45.0
Guadeloupe	13 Mar 2020	06-Oct-21	53,734	-	721	-	1.3%	12,130				
Cayman Islands	13 Mar 2020	12-Oct-21	996	-	2	-	0.2%	1,534		55,654	55,654	83.7
Aruba	14 Mar 2020	12-Oct-21	15,663	-	170	-	1.1%	14,733		81,916	75,749	70.7
Bahamas	15 Mar 2020	07-Oct-21	21,580	-	590	-	2.7%	5,541	665	129,121	100,098	25.2
US Virgin Islands	16 Mar 2020	12-Oct-21	6,965	-	75	-	1.1%	6,532		54,682	47,765	45.6
Sint Maarten	17 Mar 2020	12-Oct-21	4,420	-	70	-	1.6%	10,851		26,059	24,059	55.4
Montserrat	17 Mar 2020	09-Oct-21	41	-	1	-	2.4%	439		1,502	1,409	28.3
Barbados	17 Mar 2020	12-Oct-21	11,474	-	101	-	0.9%	3,998		141,820	111,734	38.8
El Salvador	18 Mar 2020	12-Oct-21	107,664	-	3,420	-	3.2%	1,668	-	4,208,954	3,579,009	54.9
Nicaragua	18 Mar 2020	12-Oct-21	15,737	-	206	-	1.3%	240		671,784	328,206	4.9
Bermuda	18 Mar 2020	12-Oct-21	5,536	-	92	-	1.7%	8,661		44,573	43,150	69.5
Haiti	19 Mar 2020	12-Oct-21	22,675	-	647	-	2.9%	201		62,929	25,545	0.2
Dominica	22 Mar 2020	11-Oct-21	4,086	-	27	-	0.7%	5,690		26,294	21,797	30.2
Grenada	22 Mar 2020	11-Oct-21	5,653	-	183	-	3.2%	5,047		35,762	26,333	23.3
Belize	23 Mar 2020	07-Oct-21	22,187	-	427	-	1.9%	5,684	5,009	199,932	144,531	35.7
Turks and Caicos Islands	23 Mar 2020	10-Oct-21	2,898	-	23	-	0.8%	7,588		28,305	26,112	66.6
Saint Kitts and Nevis	24 Mar 2020	12-Oct-21	2,435	-	20	-	0.8%	4,610	12,231	25,946	22,809	42.6
British Virgin Islands	25 Mar 2020	06-Oct-21	2,725	-	37	-	1.4%	9,074		17,607	15,468	50.8
Anguilla	26 Mar 2020	11-Oct-21	594	-	1	-	0.2%	4,482		9,548	9,156	60.5
Caribbean Netherlands	01 Apr 2020	12-Oct-21	2,274	-	19	-	0.8%	12,625		19,109	16,736	63.3

	Falkland Islands	03 Apr 2020	06-Oct-21	68	-	-	-	0.0%	2,578		2,632	1,775	50.3
	Saint Pierre and Miquelon	05 Apr 2020	04-Oct-21	32	-	-	-	0.0%	456				
	Saint Barthelemy	25 Jul 2020	07-Oct-21	1,587	-	6	-	0.4%	18,781				
EUROPE	France	24 Jan 2020	13-Oct-21	7,069,089	5,578	117,173	23	1.7%	10,541		50,673,917	45,135,211	66.8
	Germany	27 Jan 2020	13-Oct-21	4,368,143	11,033	95,247	73	2.2%	5,254	1,082	57,073,537	54,395,747	64.8
	Finland	29 Jan 2020	13-Oct-21	148,672	753	1,109	9	0.7%	2,693	2,050	4,163,606	3,625,083	65.3
	Italy	30 Jan 2020	13-Oct-21	4,707,087	2,769	131,421	37	2.8%	7,806	5,265	45,896,082	41,862,462	69.4
	Russian Federation	31 Jan 2020	13-Oct-21	7,861,681	28,717	219,329	984	2.8%	5,445	2,809	49,684,328	45,106,249	30.9
	Spain	31 Jan 2020	13-Oct-21	4,980,206	2,758	86,869	42	1.7%	10,579	1,367	37,816,635	36,937,743	79.0
	Sweden	31 Jan 2020	13-Oct-21	1,160,465	-	14,882	-	1.3%	11,283		7,197,950	6,752,103	66.5
	United Kingdom of Great Britain	31 Jan 2020	13-Oct-21	8,272,883	41,446	138,080	136	1.7%	12,378	15,097	49,216,092	45,212,813	66.3
	Belgium	05 Feb 2020	13-Oct-21	1,269,002	2,440	25,713	18	2.0%	11,050	4,127	8,632,421	8,470,856	72.8
	Switzerland	25 Feb 2020	13-Oct-21	852,658	1,049	11,157	4	1.3%	9,944	4,178	5,613,909	5,226,927	60.0
	Austria	25 Feb 2020	13-Oct-21	766,542	2,614	11,135	15	1.5%	8,635	40,856	5,795,548	5,490,589	60.7
	Croatia	25 Feb 2020	13-Oct-21	421,057	2,022	8,829	27	2.1%	10,352	2,454	1,855,439	1,737,752	42.6
	Norway	26 Feb 2020	13-Oct-21	194,818	188	884	13	0.5%	3,643	1,664	4,184,866	3,693,121	67.6
	Romania	26 Feb 2020	13-Oct-21	1,398,264	15,733	40,461	390	2.9%	7,224	3,359	6,178,146	5,546,873	29.0
	Estonia	26 Feb 2020	13-Oct-21	167,828	1,227	1,404	2	0.8%	12,651	5,399	767,092	722,459	54.5
	Georgia	26 Feb 2020	13-Oct-21	645,195	4,837	9,332	26	1.4%	17,342	5,376	1,002,488	879,630	22.1
	North Macedonia	26 Feb 2020	13-Oct-21	195,542	410	6,875	20	3.5%	9,385	-	795,968	748,563	35.9
	Greece	26 Feb 2020	13-Oct-21	684,706	2,312	15,241	31	2.2%	6,389	18,689	6,512,506	6,265,696	60.4
	Denmark	27 Feb 2020	13-Oct-21	365,840	789	2,674	-	0.7%	6,287	6,718	4,462,899	4,389,125	75.5
	San Marino	27 Feb 2020	11-Oct-21	5,470	-	91	-	1.7%	16,155		24,877	22,151	65.1
	Lithuania	27 Feb 2020	13-Oct-21	357,801	2,740	5,308	26	1.5%	12,839	7,470	1,770,673	1,638,924	60.9
	Netherlands	27 Feb 2020	13-Oct-21	2,033,005	3,716	18,227	12	0.9%	11,729	656	12,876,117	11,605,975	67.6
	Azerbaijan	27 Feb 2020	13-Oct-21	495,332	1,265	6,709	17	1.4%	4,942	1,126	4,903,419	4,133,680	40.4
	Belarus	28 Feb 2020	13-Oct-21	563,813	2,060	4,336	17	0.8%	5,956	-	2,234,696	1,627,673	17.2
	Iceland	28 Feb 2020	13-Oct-21	12,342	55	33	-	0.3%	3,416	4,152	282,036	277,210	80.7
	Ireland	28 Feb 2020	13-Oct-21	408,021	2,051	5,306	26	1.3%	8,257	4,697	3,784,824	3,715,496	74.6

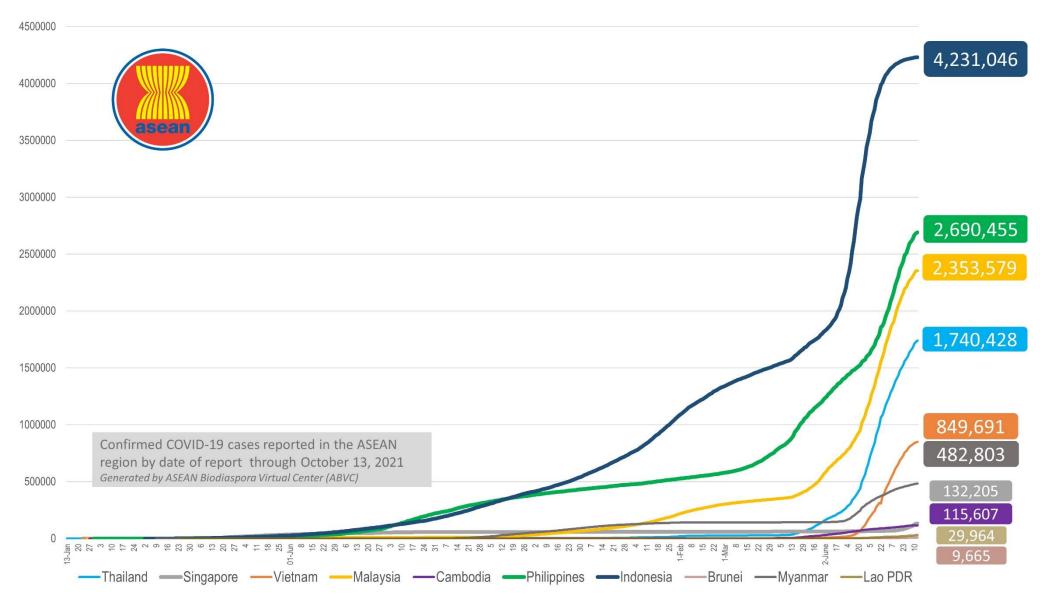
Monaco	29 Feb 2020	11-Oct-21	3,336	-	33	-	1.0%	8,562		26,672	23,308	59.0
Czech Republic	01 Mar 2020	13-Oct-21	1,705,532	1,529	30,518	6	1.8%	15,985		6,114,333	6,009,909	56.0
Luxembourg	01 Mar 2020	13-Oct-21	79,463	-	838	-	1.1%	12,819	3,646	421,719	399,522	62.9
Armenia	01 Mar 2020	13-Oct-21	275,077	1,217	5,646	28	2.1%	9,300	2,221	344,029	170,212	5.7
Latvia	02 Mar 2020	13-Oct-21	175,890	2,236	2,836	17	1.6%	9,195	-	972,161	903,965	48.4
Portugal	02 Mar 2020	13-Oct-21	1,077,186	828	18,065	9	1.7%	10,489	4,215	8,975,593	8,782,671	86.4
Andorra	02 Mar 2020	11-Oct-21	15,307	-	130	-	0.8%	19,843	2,125	54,312	47,720	61.7
Liechtenstein	03 Mar 2020	13-Oct-21	3,468	4	60	-	1.7%	9,122	5,055	24,745	23,021	60.2
Ukraine	03 Mar 2020	13-Oct-21	2,578,394	16,309	59,523	471	2.3%	5,809	1,217	7,688,562	6,271,274	14.4
Slovenia	04 Mar 2020	12-Oct-21	302,654	-	4,618	-	1.5%	14,495	2,262	1,136,621	1,051,089	50.6
Hungary	04 Mar 2020	13-Oct-21	830,725	814	30,330	10	3.7%	8,503	1,609	5,913,862	5,685,596	59.0
Poland	04 Mar 2020	13-Oct-21	2,928,065	2,640	75,958	40	2.6%	7,711	691	19,967,292	19,648,767	52.0
Faroe Islands	04 Mar 2020	12-Oct-21	1,311	-	2	-	0.2%	2,693		38,719	36,800	75.0
Bosnia and Herzegovina	05 Mar 2020	13-Oct-21	242,469	523	11,046	37	4.6%	7,345	918	734,195	508,008	15.6
Gibraltar	05 Mar 2020	13-Oct-21	5,707	25	97	-	1.7%	16,934		39,955	39,698	117.8
Slovakia	06 Mar 2020	13-Oct-21	429,886	2,406	12,772	20	3.0%	7,882	6,308	2,471,277	2,273,879	41.6
Serbia	06 Mar 2020	13-Oct-21	1,024,497	6,699	8,892	51	0.9%	14,752	3,571	3,064,730	2,933,395	42.5
Vatican City	06 Mar 2020	17-Oct-20	27	-	-	-	0.0%	2,932				
Malta	07 Mar 2020	13-Oct-21	37,393	18	459	-	1.2%	7,439	4,729	424,134	423,836	82.4
Moldova	07 Mar 2020	13-Oct-21	310,776	2,052	7,105	29	2.3%	11,694	2,103	824,986	816,616	20.3
Bulgaria	08 Mar 2020	11-Oct-21	524,333	-	21,813	-	4.2%	7,516	2,924	1,407,830	1,369,817	19.9
Albania	09 Mar 2020	13-Oct-21	176,172	508	2,788	5	1.6%	6,172	-	968,117	842,316	29.3
Cyprus	09 Mar 2020	12-Oct-21	119,978	-	560	-	0.5%	10,010	51,046	599,052	563,053	62.8
Channel Islands	09 Mar 2020	13-Oct-21	1,773	28	19	-	1.1%	2,718		32,969	13,618	20.3
Jersey	10 Mar 2020	13-Oct-21	10,299	27	79	-	0.8%	11,341		77,925	74,198	73.4
Kazakhstan	13 Mar 2020	13-Oct-21	908,847	1,707	11,613	29	1.3%	4,909	-	7,884,798	6,942,756	36.6
Kosovo	13 Mar 2020	13-Oct-21	160,372	35	2,962	-	1.8%	8,938				
Uzbekistan	15 Mar 2020	13-Oct-21	179,371	385	1,276	3	0.7%	534		12,025,985	4,941,860	14.6
Greenland	16 Mar 2020	13-Oct-21	638	8	-	-	0.0%	1,135		39,960	36,445	64.1
Montenegro	17 Mar 2020	12-Oct-21	135,981	-	2,000	-	1.5%	21,857		250,947	224,866	35.8
Kyrgyztan	18 Mar 2020	13-Oct-21	179,492	63	2,624	2	1.5%	2,780		886,280	668,881	10.1

	Isle of Man	19 Mar 2020	12-Oct-21	8,184	-	54	-	0.7%	9,676		65,488	64,007	74.9
	Tajikistan	30 Apr 2020	13-Sep-21	17,084	-	124	-	0.7%	183		2,464,077	1,898,776	19.5
MIDDLE EAST	UAE	29 Jan 2020	13-Oct-21	738,152	126	2,116	1	0.3%	7,555	36,458	9,445,401	8,426,682	84.3
	Iran	19 Feb 2020	13-Oct-21	5,742,083	12,298	123,275	194	2.1%	6,925	1,524	40,961,153	16,715,387	19.7
	Israel	21 Feb 2020	13-Oct-21	1,311,295	1,557	7,959	7	0.6%	14,484	13,525	6,191,548	5,689,817	64.7
	Lebanon	21 Feb 2020	11-Oct-21	630,382	-	8,389	-	1.3%	9,195	-	1,666,521	1,368,442	20.2
	Kuwait	24 Feb 2020	13-Oct-21	412,196	38	2,455	-	0.6%	9,798	3,754	2,668,082	923,307	21.3
	Oman	24 Feb 2020	13-Oct-21	304,013	14	4,103	-	1.3%	6,111		2,959,586	2,294,880	43.9
	Bahrain	24 Feb 2020	13-Oct-21	275,862	59	1,390	-	0.5%	16,809	11,266	1,169,414	1,130,624	64.7
	Iraq	24 Feb 2020	13-Oct-21	2,028,115	1,766	22,655	35	1.1%	5,159	375	4,676,216	2,932,292	7.1
	Qatar	29 Feb 2020	13-Oct-21	237,662	83	607	-	0.3%	8,392	2,252	2,360,308	2,218,292	75.7
	Saudi Arabia	02 Mar 2020	13-Oct-21	547,761	57	8,753	2	1.6%	1,598	1,542	23,774,000	20,278,112	57.4
	Jordan	02 Mar 2020	13-Oct-21	837,255	1,286	10,841	14	1.3%	8,288	1,930	3,799,686	3,385,572	33.0
	Palestine	05 Mar 2020	13-Oct-21	446,294	756	4,547	15	1.0%	9,525		1,416,215	1,176,037	22.5
	Syria	22 Mar 2020	11-Oct-21	37,229	-	2,348	-	6.3%	218		613,263	321,276	1.8
	Yemen	10 Apr 2020	13-Oct-21	9,439	27	1,789	2	19.0%	32		308,025	48,148	0.2
AFRICA	Egypt	14 Feb 2020	12-Oct-21	314,116	-	17,765	-	5.7%	313		13,552,189	6,602,177	6.3
	Algeria	25 Feb 2020	13-Oct-21	204,900	110	5,862	3	2.9%	476		6,017,036	4,032,942	9.0
	Nigeria	28 Feb 2020	12-Oct-21	208,153	-	2,756	-	1.3%	104	50	4,963,985	2,166,186	1.0
	Tunisia	02 Mar 2020	12-Oct-21	710,096	-	25,046	-	3.5%	6,072	628	5,294,505	4,095,504	34.3
	Morocco	02 Mar 2020	13-Oct-21	940,503	581	14,500	15	1.5%	2,579	261	23,023,859	20,098,752	53.8
	Senegal	02 Mar 2020	13-Oct-21	73,848	6	1,869	1	2.5%	453	118	1,263,844	564,998	3.3
	South Africa	05 Mar 2020	13-Oct-21	2,913,880	942	88,466	37	3.0%	4,976	367	13,466,577	9,911,989	16.5
	Cameroon	06 Mar 2020	06-Oct-21	95,399	-	1,517	-	1.6%	369		391,795	84,717	0.3
	Togo	06 Mar 2020	12-Oct-21	25,807	-	237	-	0.9%	319	77	805,728	409,297	4.8
	Burkina Faso	09 Mar 2020	12-Oct-21	14,546	-	200	-	1.4%	72		273,428	208,994	1.0
	Democratic Republic of Congo	10 Mar 2020	11-Oct-21	57,247	-	1,087	-	1.9%	66		102,610	37,644	0.0
	Ivory Coast	11 Mar 2020	12-Oct-21	60,878	-	672	-	1.1%	237	72	1,921,801	569,019	2.1
	Reunion	11 Mar 2020	12-Oct-21	54,024	-	370	-	0.7%	6,953				
	Ghana	13 Mar 2020	03-Oct-21	128,368	-	1,158	-	0.9%	422	-	1,369,515	820,037	2.6
	Guinea	13 Mar 2020	13-Oct-21	30,535	9	385	2	1.3%	239		1,256,095	601,546	4.5
	Gabon	13 Mar 2020	10-Oct-21	32,576	-	205	-	0.6%	1,499	-	105,903	80,462	3.5
	Sudan	13 Mar 2020	09-Oct-21	38,824	-	2,928	-	7.5%	91		649,062	581,846	1.3
	Kenya	13 Mar 2020	13-Oct-21	251,483	170	5,198	3	2.1%	478	-	3,135,700	1,047,852	1.9
	Ethiopia	13 Mar 2020	13-Oct-21	356,772	929	6,103	37	1.7%	318	84	2,956,130	917,866	0.8
	Central African Republic	14 Mar 2020	07-Oct-21	11,401	-	100	-	0.9%	240		197,103	9,901	0.2
	Seychelles	14 Mar 2020	08-Oct-21	21,638	-	118	-	0.5%	22,164		77,311	71,091	71.9

Lesotho	13May 2020	11-Oct-21	21,460 227,448,823	- 303,248	652 4,617,400	- 4,679	3.0% 2.0%	1,010		347,836	339,506	15.7
Comoros	30 Apr 2020	13-Oct-21	4,173	-	147	-	3.5%	490		198,577	162,098	18.2
Sao Tome and Principe	06 Apr 2020	12-Oct-21	3,639	-	56	-	1.5%	1,692		73,554	27,511	12.3
South Sudan	05 Apr 2020	11-Oct-21	12,134	-	130	-	1.1%	110	-	81,061	31,952	0.3
Malawi	02 Apr 2020	12-Oct-21	61,694	-	2,292	-	3.7%	331	-	868,390	510,239	2.6
Burundi	31 Mar 2020	12-Oct-21	19,441	-	14	-	0.1%	169				
Sierra Leone	31 Mar 2020	03-Oct-21	6,396	-	121	-	1.9%	82		192,558	43,907	0.5
Botswana	30 Mar 2020	11-Oct-21	181,251	-	2,381	-	1.3%	7,868	-	444,442	245,559	10.2
Mali	25 Mar 2020	12-Oct-21	15,511	-	554	-	3.6%	79		318,655	240,321	1.2
Guinea-Bissau	25 Mar 2020	12-Oct-21	6,121	-	141	-	2.3%	319		108,632	9,139	0.5
Libya	24 Mar 2020	13-Oct-21	348,088	-	4,832	-	1.4%	5,136		1,424,692	264,560	3.8
Mozambique	22 Mar 2020	12-Oct-21	151,018	-	1,924	-	1.3%	497	-	1,903,730	1,773,333	5.5
Angola	21 Mar 2020	12-Oct-21	61,794	-	1,642	-	2.7%	194		2,863,708	1,210,969	3.6
Eritrea	21 Mar 2020	13-Oct-21	6,758	-	43	-	0.6%	191				
Uganda	21 Mar 2020	11-Oct-21	124,864	-	3,179	-	2.5%	282	40	2,200,321	415,486	0.9
Madagascar	20 Mar 2020	13-Sep-21	42,898	-	958	-	2.2%	159	-	197,001	184,632	0.7
Cape Verde	20 Mar 2020	12-Oct-21	37,920	-	347	-	0.9%	6,895		291,055	166,158	29.6
Zimbabwe	20 Mar 2020	11-Oct-21	131,875	-	4,643	-	3.5%	900	170	3,183,015	2,429,461	16.1
Chad	19 Mar 2020	12-Oct-21	5,061	-	174	-	3.4%	32		139,591	33,593	0.2
Niger	19 Mar 2020	12-Oct-21	6,122	-	204	-	3.3%	26		429,471	216,615	0.9
Djibouti	18 Mar 2020	13-Oct-21	13,347	27	179	1	1.3%	1,371		66,010	26,087	2.6
Mauritius	18 Mar 2020	12-Oct-21	16,437	-	115	-	0.7%	1,299		870,130	815,917	64.1
Zambia	17 Mar 2020	13-Oct-21	209,411	15	3,657	3	1.7%	1,172	333	311,049	468,818	2.5
Gambia	17 Mar 2020	12-Oct-21	9,943	-	339	-	3.4%	424	-	184,817	171,987	6.9
Somalia	16 Mar 2020	10-Oct-21	21,269	-	1,180	-	5.5%	138		297,741	244,760	1.5
Tanzania	16 Mar 2020	12-Oct-21	26,034	-	724	-	2.8%	45		350,000	560,938	0.9
Liberia	16 Mar 2020	09-Oct-21	5,801	-	286	-	4.9%	117		84,482	9,135	0.2
Benin	16 Mar 2020	06-Oct-21	24,335	-	159	-	0.7%	206	-	226,269	21,405	0.2
Republic of Congo	15 Mar 2020	12-Oct-21	15,255	-	219	-	1.4%	284		253,726	118,320	2.1
Equatorial Guinea	15 Mar 2020	09-Oct-21	12,786	-	155	-	1.2%	943	668	234,307	175,757	12.1
Mayotte	14 Mar 2020	13-Oct-21	20,422	25	181	1	0.9%	12,841				
Mauritania	14 Mar 2020	12-Oct-21	36,465	-	785	-	2.2%	806	-	311,544	569,587	11.9
Swaziland	14 Mar 2020	12-Oct-21	46,313	-	1,230	-	2.7%	4,034		227,080	219,736	18.7
Namibia	14 Mar 2020	12-Oct-21	128,167	-	3,527	-	2.8%	5,138	406	276,431	195,973	7.6

COVID-19 Epi curve among ASEAN Countries

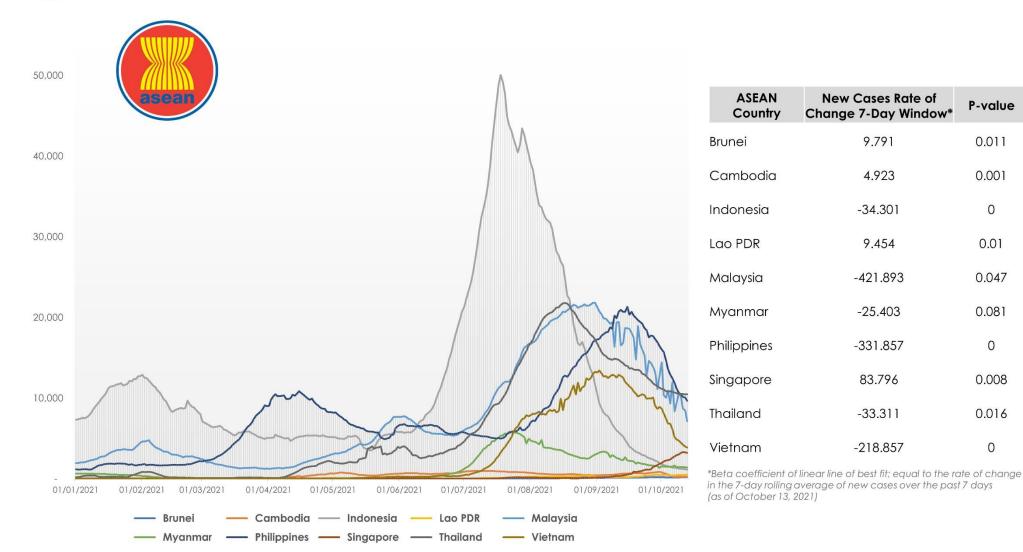
as of 13 October 2021



7-Day Rolling Average of COVID-19 new cases

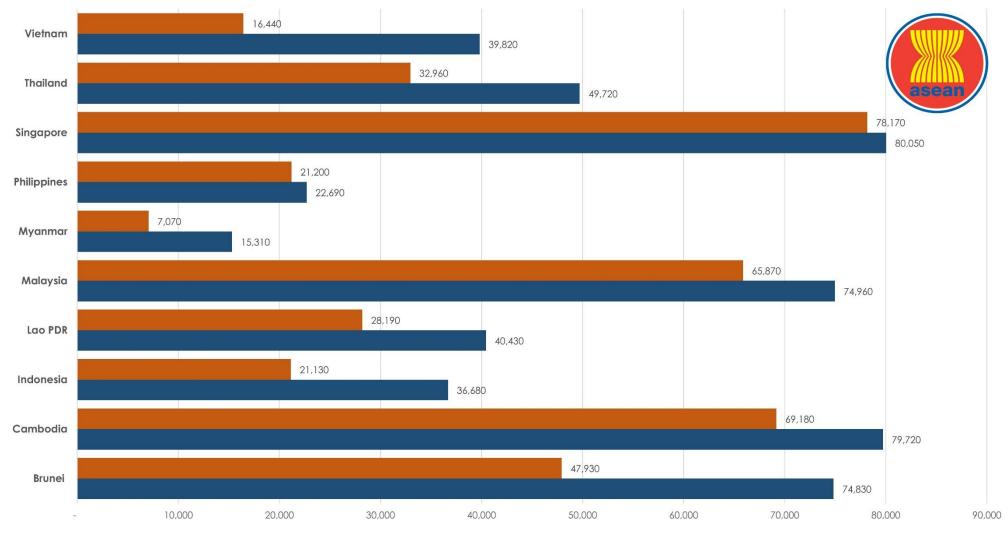
as of 13 October 2021

60,000



COVID-19 Vaccination Status

as of 13 October 2021



■ Fully vaccinated/100,000 ■ Cumulative vaccinated/100,000

Outlook Assessment

as of 12 October 2021

	REQUIREMENT												
ASEAN MEMBER	At least 80% o population vaccinated windose of a COV	h as been Ih at least one	At least 65% population h immunity to CC recovered from have been vac least one dose vacc	as a level of DVID-19; either n COVID-19 or cinated with at of a COVID-19	(a 7-day rol number of de that is <1(100,000, with e 14-day tes	re generally low Iling average aily new cases O cases per each day's past- t positivity is ntly <5%).	Government Policy on containment and health (strictness and comprehensiveness in COVID- 19 related government policies)						
STATE	% of High risk population with one dose	Population vaccinated/ day (7-day average)	% of Total population with one dose	Completion date (moderate case scenario)	Daily cases/ 100,000	Test positivity last 14 days	Containment and health index score -Oxford COVID-19 Government Response Tracker (OxCGRT)	Change over the past 30 days					
Brunei	>80.0	0%/day	75.2	Sept 2021	49.951	unknown	82.1/100	0.0					
Cambodia	>80.0	0%/day	>80.1	Aug 2021	1.458	unknown	70.2/100	-1.0					
Indonesia	>80.0	0%/day	39.4	Jan 2022	0.420	1.7	75.1/100	+2.6					
Lao PDR	> 80.0	0%/day	44.4	Dec 2021	6.978	10.9	71.5/100	+15.2					
Malaysia	>80.0	0%/day	77.2	Sep 2021	22.241	unknown	80.7/100	0.0					
Myanmar	34.0	unknown-	16.6		2.661	8.2	73.0/100	+6,9					
Philippines	>80.0	0%/day	26.0		9.352	23.2	81.3/100	+4.4					
Singapore	>80.0	0%/day	>80.4	Jul 2021	56.108	4.5	68.4/100	+2.4					
Thailand	>80.0	0.09%/day	51.7	Nov 2021	15.046	23.8	63.2/100	+2.4					
Vietnam	>80.0	0.95%/day	42.7	Nov 2021	3.999	2.2	69.9/100	-8.3					



Southern