COVID-19 Situational Report in the ASEAN Region

ASEAN Biodiaspora Virtual Center (ABVC)

as of August 11, 2021



COVID-19: Highlights and Situation Overview

Global Update

• Worldwide, there have been over 204 million cases and over 4 million deaths attributed to COVID-19.

Regional Update

- Indonesia extended its COVID-19 curbs on populous Java and Bali islands until August 16 but will ease them in 26 areas. Malls will reopen at 25% capacity for vaccinated people, except for children and the elderly, and people must show their vaccination proof using a digital application. Meanwhile, restrictions in areas outside Java and Bali will be extended until August 23 as cases went up by 1.2%, whereas cases on Java and Bali dropped by 27% this month. On August 10 (Tuesday), the number of COVID-19 cases in Indonesia rose by 32,081 within one day bringing the total number of cases to 3,718,821.
- Malaysia's Senior Minister said on August 10 that 11 more localities in Sabah and one in Pahang will be placed under the Enhanced Movement Control Order (EMCO). Three localities in Kota Kinabalu included under this movement control order are in Jalan Kokol, Kampung Gudon in Menggatal and Kampung Lobou. Another eight localities involve areas are in Kota Belud, Papar, Putatan, Penampang, Ranau, Sipitang and Tawau. Meanwhile in Pahang, Felda Jengka 25 in Temerloh was also placed under the EMCO starting from August 12 to August 25.
- The Philippines' COVID-19 task force has suspended the shortened quarantine period for arriving fully vaccinated individuals who are close contacts of probable and confirmed COVID-19 cases. According to a government official on August 11 (Wednesday), instead of undergoing a facility-based quarantine for just seven days, fully vaccinated persons considered close contacts of COVID-19 cases will undergo a 14-day quarantine period as stated by the Department of Health's (DOH) protocol. The decision to temporarily suspend said protocol is part of the continued implementation of proactive measures to slow down the surge in COVID-19 cases and to stop the further spread of the variants. The new policy comes as the Philippines was again placed at a "high risk" status following the rise in new COVID-19 cases recorded daily.

Vaccine Update

• Singapore reported on August 10 (Tuesday) that 70% of its population has been fully vaccinated and 79% have received at least one dose. In an effort to vaccinate the rest, Singapore said citizens and long-term residents will no longer need to make an appointment to get the Pfizer-BioNTech vaccine, and can instead walk in to any of the more than two dozen clinics offering it to get a vaccine. Singapore on Tuesday began easing some of its COVID-19 rules, allowing dining-in to resume and raising group sizes to five for those who've been fully vaccinated. Work from home rules are also expected to ease next week. According to the Ministry of Health, Singapore will also "very soon" be able to offer vaccinations to short-term visa holders who have been living in Singapore. The country is targeting vaccinating 80% of its population by early September in order to start relaxing some of its toughest restrictions, including allowing quarantine-free travel for vaccinated travelers where frequent testing could replace mandatory stay-home rules upon arrival.

- Malaysia reported on August 10 (Tuesday) that 28.3% of its population has been fully vaccinated and 49.4% have received at least one
 dose. As of August 10, a total of 25,366,211 has been administered in the country. 9,246,295 has been fully vaccinated while 16,119,916
 received at least one dose.
- Vietnam administered over 1.4 million doses of COVID-19 vaccine on August 10 (Tuesday), the highest one-day increase in vaccination count since the country starts its vaccination campaign on March 8. The total doses given in the country has reached 11,341,864 and the number of fully vaccinated people is 1,036,102 as of August 10. The country has currently received some 18.7 million doses of vaccines of various types, mostly AstraZeneca and Moderna. Up to 2.5 million doses of Moderna along with 250,000 doses of Sinopharm, donated by the US and Chinese governments respectively, would remain in storage until second doses are given. According to the National Government Portal on COVID-19 Vaccination, Ho Chi Minh City, the epicentre of the fourth wave of COVID-19 and which has been allocated the most vaccines, is leading the race with over 3.5 million doses administered. The southern city has given at least one dose to 51.6% of the official population over 18 years old (around 7 million). Ha Noi, also the recipient of a large number of vaccines, has administered about 1.5 million doses, with 25.4% of the population getting at least one dose. The country's Health Minister, during a meeting on Tuesday, has asked for close collaboration between the medical sector and the army as vaccines will come in great quantity especially in the final months of the year. The Ministry of Health, meanwhile, issued a document on scheduled allocation of vaccines for localities between now and year's end to ensure vaccination progress.
- Laos reported on August 10 (Tuesday) that 16.8% of its population has been fully vaccinated and 18.9% have received at least one dose. As of August 10, a total of 2,620,478 has been administered in the country. 1,233,395 has been fully vaccinated while 1,387,083 received at least one dose. The Lao Ministry of Health said that the country will purchase additional supplies of COVID-19 vaccines in 2022, allowing for further free vaccines to be provided to residents. The ministry has asked the government to provide a budget for the purchase of more vaccines because the free vaccines received as part of the COVAX conclude this year. The country's national vaccination plan aims to see 50% of the total population vaccinated against COVID-19 by the end of 2021.
- Thailand reported on August 10 (Tuesday) that 6.6% of its population has been fully vaccinated and 23.7% have received at least one dose. As of August 10, a total of 21,504,722 has been administered in the country. 4,627,661 has been fully vaccinated while 16,576,731 received at least one dose. 0.3% of the population has received a third or booster shot, most of them healthcare workers. To date, Thailand has been heavily reliant on just 2 vaccine brands, with 48.77% of administered doses being the Chinese Sinovac and 43.95% being AstraZeneca. 7% of doses are Sinopharm, while just 0.28% of the doses administered are Pfizer. Nearly 76% of Phuket residents have now been vaccinated, followed by Bangkok with over 70%, the eastern province of Rayong with 41.6%, and the southern province of Phang Nga, where just over 41% are vaccinated. On August 10, the Public Health Ministry started its distribution of 645,000 Pfizer doses that were donated by the United States government to those considered most vulnerable in the 13 dark red zone provinces. The groups that are deemed vulnerable include the elderly, and people who have 1 or more of 7 underlying diseases, and pregnant women.

Travel Advisories (no new update/s)

Cases and Deaths as of 11 August 2021

• As of 11 August 2021 (2PM, GMT+8), worldwide, there were **204,944,814** confirmed cases, including **4,328,938** deaths. Globally, Case Fatality Rate (CFR) was **2.1.**

- In **China**, there were **121,850** confirmed cases with **5,662** deaths, including deaths in Hong Kong (212) and Taiwan (814). Confirmed cases in China include confirmed cases in Hong Kong (12,020), Macau (63), and Taiwan (15,798).
- 8,211,220 confirmed cases of COVID-19 have been reported in the ASEAN region with a total of 175,235 deaths, with a CFR of 2.1.

REGION	COUNTRY	FIRST CONFIRMED CASE(S)	LATEST REPORT ON CONFIRMED CASE(S)	TOTAL CONFIRMED CASES	NEW CASES (7-DAY ROLLING AVERAGE)	TOTAL DEATHS	NEW DEATHS (7-DAY ROLLING AVERAGE)	CASE FATALITY RATE	CUMULATIVE CASES/ 100,000	NUMBER OF TESTS LAST 14 DAYS/ 100,000	CUMULATIVE VACCINATED	CUMULATIVE FULLY VACCINATED	FULLY VACCINATED / 100,000
ASEAN	Brunei	10-Mar-20	10-Aug-21	406	42 (10)	3	1	0.7%	94		147,685	40,592	9,280
REGION	Cambodia	27-Jan-20	10-Aug-21	82,898	499 (550)	1,602	17 (19)	1.9%	503	1	8,269,744	6,239,954	37,320
	Indonesia	02-Mar-20	10-Aug-21	3,718,821	32,081 (31,732)	110,619	2,048 (1,676)	3.0%	1,374	748	51,181,322	24,481,296	8,950
	Lao PDR	24-Mar-20	10-Aug-21	8,876	315 (266)	8	ı	0.1%	124	1	1,361,484	1,212,794	16,670
	Malaysia	25-Jan-20	10-Aug-21	1,299,767	19,991 (19,497)	11,162	201 (233)	0.9%	4,068	5,133	15,959,596	9,048,634	27,960
	Myanmar	23-Mar-20	10-Aug-21	337,561	4,434 (3,785)	12,234	220 (266)	3.6%	625	224	1,840,758	1,527,284	2,810
	Philippines	30-Jan-20	10-Aug-21	1,676,156	8,442 (9,088)	29,220	92 (154)	1.7%	1,550	580	13,375,452	11,614,590	10,600
	Singapore	23-Jan-20	10-Aug-21	65,890	54 (82)	42	- (1)	0.1%	1,155	8,412	4,367,061	3,862,510	66,020
	Thailand	13-Jan-20	10-Aug-21	795,951	19,843 (20,538)	6,588	235 (182)	0.8%	1,143	-	15,180,276	4,277,071	6,130
	Vietnam	23-Jan-20	10-Aug-21	224,894	9,334 (8,508)	3,757	360 (268)	1.7%	233	1,154	8,984,300	1,003,287	1,030
				8,211,220	95,035	175,235	3,173	2.1%					

• 196,611,744 confirmed cases of COVID-19 have been reported in 222 countries/states (other than China, Hong Kong, Taiwan, Macau, and ASEAN countries):

REGION	COUNTRY	FIRST CONFIRMED CASE(S)	LATEST REPORT ON CONFIRMED CASE(S)	TOTAL CONFIRMED CASES	NEW CASES	TOTAL DEATHS	NEW DEATHS	CASE FATALITY RATE	CUMULATIVE CASES/ 100,000	NUMBER OF TESTS LAST 14 DAYS/ 100,000	CUMULATIVE IMMUNIZED	CUMULATIVE FULLY VACCINATED	FULLY VACCINATED/ 100,000
ASIA	Japan	16 Jan 2020	10-Aug-21	1,055,536	10,574	15,257	19	1.4%	836	829	59,629,433	43,283,582	34,220
PACIFIC	South Korea	20 Jan 2020	10-Aug-21	213,987	1,539	2,134	9	1.0%	414	718	21,371,194	7,894,351	15,400
	Nepal	24 Jan 2020	10-Aug-21	720,680	3,194	10,150	35	1.4%	2,519	323	4,525,435	2,606,046	8,940
	Australia	25 Jan 2020	10-Aug-21	37,013	383	943	3	2.5%	144	10,034	9,108,943	4,614,203	18,090
	Sri Lanka	27 Jan 2020	10-Aug-21	335,851	2,904	5,340	118	1.6%	1,540	941	10,986,524	2,778,714	12,980
	India	30 Jan 2020	10-Aug-21	32,033,333	36,337	429,183	469	1.3%	2,344	1,654	395,667,593	112,997,166	8,190
	Afghanistan	24 Feb 2020	10-Aug-21	151,291	278	6,978	-	4.6%	398		769,869	219,159	560
	Pakistan	26 Feb 2020	10-Aug-21	1,075,504	3,884	24,004	86	2.2%	497	340	30,921,232	10,897,649	4,930
	New Zealand	28 Feb 2020	10-Aug-21	2,902	12	26	-	0.9%	59	1,627	1,251,316	769,708	15,960
	Bhutan	05 Mar 2020	10-Aug-21	2,550	4	2	-	0.1%	334	-	534,468	475,661	61,650
	Maldives	07 Mar 2020	10-Aug-21	78,578	114	222	-	0.3%	14,799	9,137	330,504	284,329	52,600

	Bangladesh	08 Mar 2020	10-Aug-21	1,376,322	11,164	23,161	264	1.7%	844	348	14,062,404	4,613,268	2,800
	Mongolia	10 Mar 2020	10-Aug-21	175,560	957	860	3	0.5%	5,443	-	2,206,071	2,000,745	61,030
	Turkey	10 Mar 2020	10-Aug-21	5,968,868	26,597	52,437	124	0.9%	7,154	-	41,874,764	29,098,283	34,500
	French Polynesia	12 Mar 2020	09-Aug-21	23,902	-	166	-	0.7%	8,558		96,949	77,178	27,470
	Guam	15 Mar 2020	10-Aug-21	8,769	44	143	-	1.6%	5,242		109,337	99,590	60,080
	New Caledonia	17 Mar 2020	31-Jul-21	134	-	-	-	0.0%	47		70,773	63,031	22,080
	Fiji	18 Mar 2020	10-Aug-21	37,846	264	327	10	0.9%	4,253	-	512,282	178,606	19,920
	Papua New Guinea	21 Mar 2020	09-Aug-21	17,806	-	192	-	1.1%	203	-	83,122	17,287	190
	Timor Leste	21 Mar 2020	10-Aug-21	11,717	138	29	1	0.2%	906	815	299,754	103,208	7,830
	Northern Mariana Islands	28 Mar 2020	28-May-21	183	-	2	-	1.1%	320		33,295	30,489	53,600
	North Korea	24 Jul 2020	25-Jul-20	1	-	-	-	0.0%	0				
	Solomon Islands	03 Oct 2020	16-Apr-21	20	-	-	-	0.0%	3		43,466	13,155	1,920
	Wallis et Futuna	17 Oct 2020	06-May-21	445	-	7	-	1.6%	2,777		4,780	4,659	41,430
	Marshall Islands	26 Oct 2020	17-Nov-20	4	-	-	-	0.0%	7		20,462	17,720	30,340
	Vanuatu	11 Nov 2020	21-Apr-21	4	-	1	-	25.0%	1		23,881	114	40
	Samoa	18 Nov 2020	12-Feb-21	3	-	-	-	0.0%	2		71,957	28,653	14,440
	Micronesia	11 Jan 2021	11-Jan-21	1	-	-	-	0.0%	1		35,093	30,118	29,060
	Palau	31 May 2021	14-Jun-21	2	-	-	-	0.0%	11		15,601	13,647	76,210
AMERICAS	USA	21 Jan 2020	10-Aug-21	36,826,761	46,281	634,140	341	1.7%	11,219	2,506	195,222,906	166,654,374	49,830
	Canada	25 Jan 2020	10-Aug-21	1,442,758	684	26,681	3	1.8%	3,796	1,890	27,232,954	23,479,992	62,210
	Brazil	26 Feb 2020	09-Aug-21	20,184,418	-	563,895	-	2.8%	9,532	-	111,583,449	45,612,438	21,460
	Mexico	28 Feb 2020	09-Aug-21	2,978,330	-	244,690	-	8.2%	2,335	287	51,061,391	27,502,230	21,330
	Saint Martin	01 Mar 2020	06-Aug-21	2,713	-	39	-	1.4%	7,139				
	Ecuador	01 Mar 2020	08-Aug-21	491,831	-	31,788	-	6.5%	2,831	158	9,929,240	3,422,242	19,400
	Dominican Republic	01 Mar 2020	10-Aug-21	344,836	211	3,975	1	1.2%	3,211	406	5,619,234	4,369,473	40,280
	Chile	03 Mar 2020	10-Aug-21	1,624,823	507	36,138	31	2.2%	8,573	3,820	14,056,388	12,737,914	66,630

Argentina	03 Mar 2020	10-Aug-21	5,041,487	12,412	108,165	204	2.1%	11,219	585	26,179,454	8,723,337	19,300
Peru	05 Mar 2020	09-Aug-21	2,125,848	-	197,029	-	9.3%	6,539	45	8,750,005	6,154,935	18,670
Costa Rica	06 Mar 2020	09-Aug-21	420,462	-	5,162	-	1.2%	8,330	1,362	2,573,189	851,089	16,710
Colombia	06 Mar 2020	10-Aug-21	4,846,955	3,948	122,768	167	2.5%	9,629	1,672	19,634,688	13,182,770	25,910
French Guiana	06 Mar 2020	09-Aug-21	31,099	-	195	-	0.6%	15,907				
Martinique	06 Mar 2020	04-Aug-21	23,029	-	129	-	0.6%	5,320				
Paraguay	07 Mar 2020	09-Aug-21	455,389	-	15,315	-	3.4%	6,464	423	1,837,008	286,989	4,020
Panama	10 Mar 2020	09-Aug-21	442,818	-	6,912	-	1.6%	10,428	1,982	2,354,177	738,794	17,120
Bolivia	10 Mar 2020	09-Aug-21	478,671	-	18,004	-	3.8%	4,158	502	2,939,877	1,839,667	15,760
Honduras	11 Mar 2020	09-Aug-21	309,029	-	8,202	-	2.7%	3,171		1,813,072	333,273	3,360
Cuba	11 Mar 2020	10-Aug-21	475,105	8,936	3,608	93	0.8%	4,192	-	4,666,161	2,820,354	24,900
Guyana	11 Mar 2020	09-Aug-21	22,992	-	561	-	2.4%	2,937		254,883	142,114	18,070
Jamaica	12 Mar 2020	10-Aug-21	55,456	316	1,241	10	2.2%	1,881	847	238,475	132,465	4,470
St Vincent and the Grenadines	12 Mar 2020	08-Aug-21	2,299	-	12	-	0.5%	2,079		15,774	10,008	9,020
Saint Lucia	13 Mar 2020	09-Aug-21	5,913	-	92	-	1.6%	3,235		32,810	25,543	13,910
Trinidad and Tobago	13 Mar 2020	10-Aug-21	40,574	213	1,144	5	2.8%	2,909	971	418,721	230,454	16,470
Venezuela	13 Mar 2020	09-Aug-21	313,584	-	3,719	-	1.2%	1,100		2,900,000	1,100,000	3,870
Guatemala	13 Mar 2020	10-Aug-21	394,372	3,254	10,845	37	2.7%	2,375	748	2,323,055	375,810	2,100
Uruguay	13 Mar 2020	09-Aug-21	382,607	-	5,989	-	1.6%	11,052	3,950	2,598,345	2,310,601	66,520
Curacao	13 Mar 2020	10-Aug-21	14,210	73	132	-	0.9%	9,020		93,603	83,520	50,900
Puerto Rico	13 Mar 2020	09-Aug-21	152,532	-	2,611	-	1.7%	4,776		2,229,006	1,939,815	60,740
Suriname	13 Mar 2020	09-Aug-21	26,046	-	667	-	2.6%	4,480		190,398	73,425	12,520
Antigua and Barbuda	13 Mar 2020	09-Aug-21	1,348	-	43	-	3.2%	1,388	-	38,605	31,298	31,960
Guadeloupe	13 Mar 2020	05-Aug-21	23,821	-	247	-	1.0%	5,377				
Cayman Islands	13 Mar 2020	06-Aug-21	646	-	2	-	0.3%	995		50,308	48,111	73,210
Aruba	14 Mar 2020	10-Aug-21	12,636	107	111	-	0.9%	11,886		73,125	66,762	62,530
Bahamas	15 Mar 2020	10-Aug-21	15,915	121	308	1	1.9%	4,086		62,863	47,580	12,100
US Virgin Islands	16 Mar 2020	09-Aug-21	5,033	-	40	-	0.8%	4,720		47,530	38,506	36,780
Sint Maarten	17 Mar 2020	10-Aug-21	3,001	51	37	3	1.2%	7,367		24,545	21,952	51,190

Barbados	17 Mar 2020	10-Aug-21	4,485	5	48	-	1.1%	1,563		100,416	79,108	27,530
El Salvador	18 Mar 2020	09-Aug-21	88,371	-	2,742	-	3.1%	1,369	-	3,062,555	1,700,524	26,220
Nicaragua	18 Mar 2020	03-Aug-21	9,853	-	196	-	2.0%	151		580,179	339,096	5,120
Bermuda	18 Mar 2020	06-Aug-21	2,614	-	33	-	1.3%	4,090		41,917	41,059	65,930
Haiti	19 Mar 2020	09-Aug-21	20,433	-	572	-	2.8%	181		14,074	341	-
Dominica	22 Mar 2020	09-Aug-21	412	-	-	-	0.0%	574		20,892	19,661	27,310
Grenada	22 Mar 2020	09-Aug-21	180	-	1	-	0.6%	161		21,625	16,608	14,760
Belize	23 Mar 2020	09-Aug-21	14,499	-	340	-	2.3%	3,714	409	139,413	55,143	13,870
Turks and Caicos Islands	23 Mar 2020	08-Aug-21	2,523	-	18	-	0.7%	6,606		24,567	22,696	58,620
Saint Kitts and Nevis	24 Mar 2020	09-Aug-21	620	-	3	-	0.5%	1,174	2,221	23,921	19,952	37,510
British Virgin Islands	25 Mar 2020	08-Aug-21	2,532	-	37	-	1.5%	8,432		16,590	11,438	37,830
Anguilla	26 Mar 2020	19-Jul-21	113	-	-	-	0.0%	853		9,492	8,965	59,760
Caribbean Netherlands	01 Apr 2020	09-Aug-21	1,725	-	17	-	1.0%	9,577		5,726	1,665	6,350
Falkland Islands	03 Apr 2020	04-Aug-21	66	-	-	-	0.0%	2,502		2,632	1,775	50,960
Saint Pierre and Miquelon	05 Apr 2020	23-Jul-21	28	-	-	-	0.0%	399				
Saint Barthelemy	25 Jul 2020	06-Aug-21	1,336	-	2	-	0.1%	15,811				
France	24 Jan 2020	10-Aug-21	6,339,509	28,576	112,356	68	1.8%	9,454		44,661,815	33,884,633	50,150
Germany	27 Jan 2020	10-Aug-21	3,818,448	3,309	92,312	21	2.4%	4,593	683	52,010,167	45,842,065	54,710
Finland	29 Jan 2020	10-Aug-21	113,437	781	984	-	0.9%	2,055	2,973	3,764,464	2,158,958	38,970
Italy	30 Jan 2020	10-Aug-21	4,406,241	5,624	128,273	31	2.9%	7,308	4,510	39,843,649	33,691,525	55,720
Russian Federation	31 Jan 2020	10-Aug-21	6,491,288	21,378	166,442	792	2.6%	4,496	4,478	38,619,739	27,749,429	19,010
Spain	31 Jan 2020	10-Aug-21	4,643,450	15,680	82,227	102	1.8%	9,864	2,544	33,424,529	28,587,458	61,140
Sweden	31 Jan 2020	10-Aug-21	1,106,821	2,283	14,657	-	1.3%	10,761		6,504,950	4,437,997	43,940
United Kingdom of Great Britain	31 Jan 2020	10-Aug-21	6,117,540	23,297	130,503	146	2.1%	9,153	13,673	47,059,639	39,551,538	58,260
Belgium	05 Feb 2020	10-Aug-21	1,141,379	4,653	25,274	6	2.2%	9,939	5,467	8,194,192	7,335,252	63,290
Switzerland	25 Feb 2020	10-Aug-21	729,024	1,911	10,918	5	1.5%	8,502	2,600	4,725,885	4,231,060	48,890

4.5%

236

1,460

1,368

27,370

22

17 Mar 2020

07-Aug-21

Montserrat

EUROPE

Austria	25 Feb 2020	10-Aug-21	664,133	601	10,751	1	1.6%	7,481	48,748	5,357,884	4,855,589	53,910
		_				·						
Croatia	25 Feb 2020	10-Aug-21	365,335	246	8,275	2	2.3%	8,982	2,567	1,663,029	1,517,761	36,970
Norway	26 Feb 2020	10-Aug-21	141,661	328	805	1	0.6%	2,649	3,032	3,709,364	1,956,835	36,100
Romania	26 Feb 2020	10-Aug-21	1,085,412	312	34,323	4	3.2%	5,607	904	5,062,368	4,936,381	25,660
Estonia	26 Feb 2020	10-Aug-21	135,512	289	1,277	-	0.9%	10,215	3,864	671,056	507,170	38,230
Georgia	26 Feb 2020	10-Aug-21	455,846	5,697	6,182	54	1.4%	12,253	10,483	460,763	204,234	5,120
North Macedonia	26 Feb 2020	10-Aug-21	158,681	517	5,513	4	3.5%	7,616	1,059	543,597	439,048	21,070
Greece	26 Feb 2020	10-Aug-21	521,399	4,614	13,087	19	2.5%	4,865	7,778	5,799,457	5,391,529	51,730
Denmark	27 Feb 2020	10-Aug-21	325,725	1,004	2,554	2	0.8%	5,598	12,094	4,287,481	3,484,423	60,160
San Marino	27 Feb 2020	09-Aug-21	5,194	-	90	-	1.7%	15,340		23,494	23,494	69,230
Lithuania	27 Feb 2020	10-Aug-21	286,943	535	4,433	3	1.5%	10,296	4,463	1,379,286	1,204,856	44,260
Netherlands	27 Feb 2020	10-Aug-21	1,888,992	1,161	17,878	7	0.9%	10,898	1,316	11,976,753	9,619,047	56,140
Azerbaijan	27 Feb 2020	10-Aug-21	354,662	1,736	5,084	12	1.4%	3,538	1,427	3,160,755	2,257,999	22,270
Belarus	28 Feb 2020	10-Aug-21	455,281	607	3,551	10	0.8%	4,809	2,242	1,399,234	980,867	10,380
lceland	28 Feb 2020	10-Aug-21	8,956	56	30	-	0.3%	2,479	11,881	275,173	255,322	74,820
Ireland	28 Feb 2020	10-Aug-21	315,385	1,509	5,044	-	1.6%	6,382	-	3,425,121	2,913,090	59,000
Monaco	29 Feb 2020	10-Aug-21	3,021	29	33	-	1.1%	7,753		24,454	19,606	49,960
Czech Republic	01 Mar 2020	10-Aug-21	1,675,179	169	30,369	6	1.8%	15,700		5,757,108	5,129,411	47,900
Luxembourg	01 Mar 2020	10-Aug-21	74,437	42	825	-	1.1%	12,008	11,259	397,143	335,692	53,630
Armenia	01 Mar 2020	10-Aug-21	232,610	313	4,658	5	2.0%	7,864	1,933	132,529	62,373	2,100
Latvia	02 Mar 2020	10-Aug-21	139,587	125	2,561	2	1.8%	7,298	5,048	793,127	705,324	37,390
Portugal	02 Mar 2020	10-Aug-21	990,293	2,232	17,502	17	1.8%	9,643	6,712	7,294,485	6,229,508	61,090
Andorra	02 Mar 2020	10-Aug-21	14,873	37	129	1	0.9%	19,280	2,503	48,445	33,904	43,880
Liechtenstein	03 Mar 2020	10-Aug-21	3,107	5	59	-	1.9%	8,172	4,153	20,639	18,855	49,440
Ukraine	03 Mar 2020	10-Aug-21	2,260,232	781	53,124	24	2.4%	5,092	532	4,220,768	2,457,958	5,620
Slovenia	04 Mar 2020	10-Aug-21	260,372	216	4,433	-	1.7%	12,470	855	941,238	833,442	40,090
Hungary	04 Mar 2020	10-Aug-21	810,046	35	30,037	-	3.7%	8,291	888	5,654,096	5,494,110	56,870
Poland	04 Mar 2020	10-Aug-21	2,884,361	199	75,285	-	2.6%	7,596	894	18,643,526	17,910,610	47,320
Faroe Islands	04 Mar 2020	03-Aug-21	987	-	2	-	0.2%	2,028		35,567	32,241	65,980
Bosnia and Herzegovina	05 Mar 2020	10-Aug-21	206,476	159	9,694	-	4.7%	6,255	651	482,886	280,133	8,540
Gibraltar	05 Mar 2020	10-Aug-21	5,154	18	95	_	1.8%	15,293		39,360	39,150	116,200

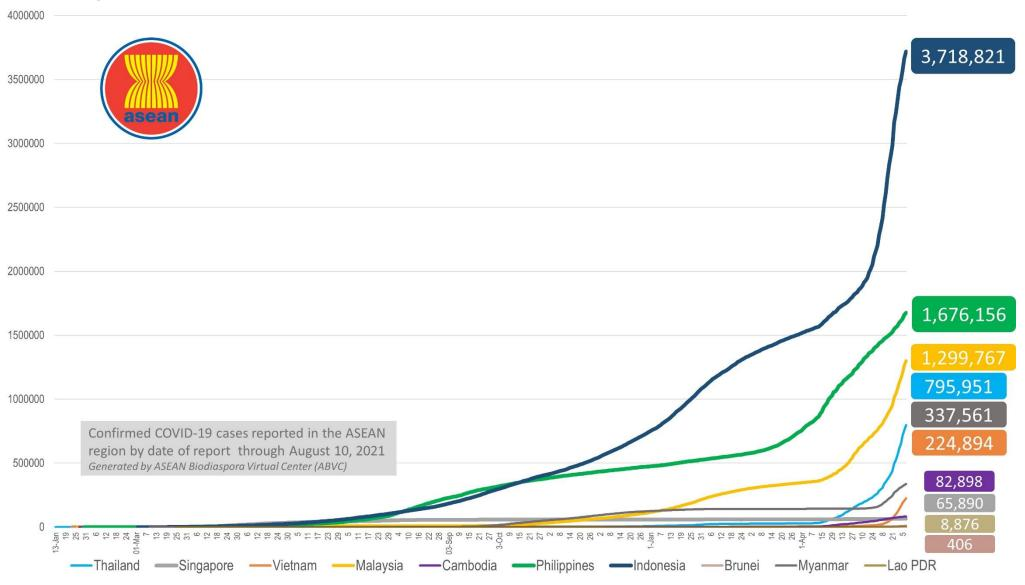
	Slovakia	06 Mar 2020	10-Aug-21	393,160	101	12,543	2	3.2%	7,209	2,957	2,291,542	2,044,585	37,450
	Serbia	06 Mar 2020	10-Aug-21	727,246	792	7,146	3	1.0%	10,472	1,752	2,856,145	2,726,885	40,070
	Vatican City	06 Mar 2020	17-Oct-20	27	-	-	-	0.0%	2,932				
	Malta	07 Mar 2020	10-Aug-21	34,953	51	428	-	1.2%	6,954	6,115	404,461	396,160	89,720
	Moldova	07 Mar 2020	10-Aug-21	261,000	193	6,291	5	2.4%	9,821	1,368	564,400	538,935	13,360
	Bulgaria	08 Mar 2020	10-Aug-21	429,628	805	18,288	10	4.3%	6,159	2,414	1,060,139	1,042,475	15,000
	Albania	09 Mar 2020	10-Aug-21	134,201	220	2,460	-	1.8%	4,702		706,470	553,482	19,230
	Cyprus	09 Mar 2020	10-Aug-21	107,001	573	447	3	0.4%	8,927	53,772	547,497	473,909	53,370
	Channel Islands	09 Mar 2020	10-Aug-21	1,025	13	18	-	1.8%	1,571	33,7.2	32,969	13,618	20,310
	Jersey	10 Mar 2020	10-Aug-21	8,704	29	73	_	0.8%	9,585		74,710	69,416	68,680
	Kazakhstan	13 Mar 2020	10-Aug-21	649,120	7,235	6,973	97	1.1%	3,506		5,750,698	4,382,869	23,340
	Kosovo	13 Mar 2020	10-Aug-21	110,151	263	2,261	_	2.1%	6,139		3,7 33,673	1,002,007	20,010
	Uzbekistan	15 Mar 2020	10-Aug-21	138,382	891	941	7	0.7%	412		7,043,000	1,257,000	3,760
	Greenland	16 Mar 2020	10-Aug-21	187	5	741	_	0.0%	333		37,240	28,103	49,500
			_			1 (07							
	Montenegro	17 Mar 2020	10-Aug-21	104,264	332	1,637	1	1.6%	16,759		188,921	158,334	25,210
	Kyrgyzłan	18 Mar 2020	10-Aug-21	169,971	471	2,413	6	1.4%	2,632		552,283	195,593	3,000
	Isle of Man	19 Mar 2020	09-Aug-21	5,587	-	33	-	0.6%	6,605		65,033	60,557	71,220
	Tajikistan	30 Apr 2020	10-Aug-21	15,720	69	122	-	0.8%	169		1,013,808	80,250	840
MIDDLE EAST	UAE	29 Jan 2020	10-Aug-21	695,619	1,334	1,982	4	0.3%	7,120	34,905	7,981,397	7,140,729	72,200
	Iran	19 Feb 2020	10-Aug-21	4,238,676	39,139	95,111	508	2.2%	5,112	1,189	9,615,913	2,773,061	3,300
	Israel	21 Feb 2020	10-Aug-21	910,569	4,164	6,571	12	0.7%	10,058	15,311	5,816,547	5,400,236	62,390
	Lebanon	21 Feb 2020	09-Aug-21	572,401	-	7,948	-	1.4%	8,349	-	1,177,369	925,160	13,550
	Kuwait	24 Feb 2020	10-Aug-21	404,463	595	2,375	3	0.6%	9,614	2,813	1,452,148	923,307	21,620
	Oman	24 Feb 2020	09-Aug-21	298,942	-	3,948	-	1.3%	6,009		2,008,140	648,518	12,700
	Bahrain	24 Feb 2020	09-Aug-21	270,161	-	1,384	-	0.5%	16,461	12,607	1,119,784	1,065,187	62,600
	Iraq	24 Feb 2020	10-Aug-21	1,732,298	9,970	19,336	66	1.1%	4,407	1,206	826,007	494,900	1,230
	Qatar	29 Feb 2020	10-Aug-21	228,119	220	601	-	0.3%	8,055	2,539	2,165,071	1,825,895	63,380
	Saudi Arabia	02 Mar 2020	10-Aug-21	535,176	864	8,357	12	1.6%	1,562	3,594	20,164,624	10,056,620	28,890
	Jordan	02 Mar 2020	10-Aug-21	779,019	926	10,148	13	1.3%	7,712	2,700	3,195,060	2,425,287	23,770
	Palestine	05 Mar 2020	10-Aug-21	347,308	254	3,883	-	1.1%	7,413		613,756	425,014	8,330
	Syria	22 Mar 2020	10-Aug-21	26,136	20	1,924	2	7.4%	153		121,909	9,312	50
4 FDIC 1	Yemen	10 Apr 2020	10-Aug-21	7,198	11	1,391	2	19.3%	25		298,161	13,322	40
AFRICA	Egypt	14 Feb 2020	09-Aug-21	284,789	- 070	16,582	-	5.8%	284		3,840,732	1,808,590	1,770
	Algeria	25 Feb 2020	10-Aug-21	183,347	979	4,618	40	2.5%	426	7.1	3,421,279	724,812	1,650
	Nigeria	28 Feb 2020	09-Aug-21	178,508	-	2,192	-	1.2%	89	74	2,550,390	1,416,623	690

Tunisia	02 Mar 2020	09-Aug-21	613,628	-	21,089	-	3.4%	5,247	1,728	2,147,121	1,404,936	11,890
Morocco	02 Mar 2020	10-Aug-21	711,103	9,778	10,509	105	1.5%	1,950	955	15,342,370	11,069,848	29,990
Senegal	02 Mar 2020	10-Aug-21	68,348	336	1,526	31	2.2%	419	279	1,035,558	324,537	1,940
South Africa	05 Mar 2020	10-Aug-21	2,546,762	6,540	75,201	189	3.0%	4,349	312	6,866,089	3,576,698	6,030
Cameroon	06 Mar 2020	26-Jul-21	82,064	-	1,334	-	1.6%	317		306,462	61,818	230
Togo	06 Mar 2020	10-Aug-21	17,104	158	161	-	0.9%	212	171	321,139	153,637	1,860
Burkina Faso	09 Mar 2020	10-Aug-21	13,626	1	169	-	1.2%	67		38,405		
Democratic Republic of Congo	10 Mar 2020	10-Aug-21	52,292	307	1,048	-	2.0%	60		81,984	4,260	-
Ivory Coast	11 Mar 2020	09-Aug-21	51,399	-	341	-	0.7%	200	100	1,143,268		
Reunion	11 Mar 2020	03-Aug-21	40,245	-	288	-	0.7%	5,180				
Ghana	13 Mar 2020	08-Aug-21	108,677	-	880	-	0.8%	357	-	865,422	405,971	1,310
Guinea	13 Mar 2020	10-Aug-21	27,112	143	263	3	1.0%	212		577,448	341,239	2,600
Gabon	13 Mar 2020	09-Aug-21	25,487	-	165	-	0.6%	1,173	1,854	65,709	45,837	2,060
Sudan	13 Mar 2020	16-Jul-21	37,138	-	2,776	-	7.5%	87		641,154	182,727	420
Kenya	13 Mar 2020	10-Aug-21	213,756	1,183	4,211	32	2.0%	407	-	1,097,830	695,690	1,290
Ethiopia	13 Mar 2020	10-Aug-21	285,413	882	4,440	10	1.6%	255	72	2,286,107		
Central African Republic	14 Mar 2020	09-Aug-21	11,195	-	98	-	0.9%	236		85,381	9,901	200
Seychelles	14 Mar 2020	10-Aug-21	18,714	132	98	4	0.5%	19,169		72,882	68,553	69,710
Rwanda	14 Mar 2020	10-Aug-21	77,235	600	911	13	1.2%	612	1,041	450,856	403,338	3,110
Namibia	14 Mar 2020	10-Aug-21	121,507	304	3,204	8	2.6%	4,871	546	175,077	53,471	2,100
Swaziland	14 Mar 2020	10-Aug-21	32,798	1,060	889	15	2.7%	2,857		65,243	54,183	4,670
Mauritania	14 Mar 2020	09-Aug-21	28,438	-	609	-	2.1%	628	-	215,782	20,796	450
Mayotte	14 Mar 2020	09-Aug-21	19,546	-	175	-	0.9%	12,290				
Equatorial Guinea	15 Mar 2020	08-Aug-21	8,951	-	123	-	1.4%	660	787	182,152	132,137	9,420
Republic of Congo	15 Mar 2020	09-Aug-21	13,293	-	179	-	1.3%	247		132,671	66,027	1,200
Benin	16 Mar 2020	04-Aug-21	8,608	-	110	-	1.3%	73	-	48,918	21,405	180
Liberia	16 Mar 2020	02-Aug-21	5,459	-	148	-	2.7%	111		86,288	9,135	180
Tanzania	16 Mar 2020	29-Jul-21	1,017	-	21	-	2.1%	2		105,745	105,745	180
Somalia	16 Mar 2020	09-Aug-21	15,929	-	858	_	5.4%	103		186,595	87,135	550
Gambia	17 Mar 2020	07-Aug-21	8,603	-	242	-	2.8%	366	-	31,254	12,303	510
Zambia	17 Mar 2020	10-Aug-21	200,830	629	3,499	8	1.7%	1,124	457	302,991	193,603	1,050
Mauritius	18 Mar 2020	10-Aug-21	5,219	99	21	-	0.4%	412		720,910	576,180	45,310
Djibouti	18 Mar 2020	09-Aug-21	11,663	-	156	-	1.3%	1,198		31,528	18,981	1,920
Niger	19 Mar 2020	08-Aug-21	5,687	-	196	-	3.4%	24		393,293	32,190	130
Chad	19 Mar 2020	10-Aug-21	4,981	1	174	-	3.5%	31		26,511	9,662	60
Zimbabwe	20 Mar 2020	09-Aug-21	116,853	_	3,919	_	3.4%	798	490	1,864,204	1,022,618	6,880

Cape Verde	20 Mar 2020	10-Aug-21	34,112	34	298	-	0.9%	6,203		178,956	25,824	4,640
Madagascar	20 Mar 2020	10-Aug-21	42,787	6	948	-	2.2%	159	8	197,001		
Uganda	21 Mar 2020	08-Aug-21	95,955	-	2,812	-	2.9%	217	58	537,440	4,129	10
Eritrea	21 Mar 2020	10-Aug-21	6,589	-	36	1	0.5%	186				
Angola	21 Mar 2020	10-Aug-21	43,890	143	1,057	4	2.4%	138		972,978	722,610	2,200
Mozambique	22 Mar 2020	10-Aug-21	134,343	1,166	1,641	13	1.2%	442	164	907,839	478,487	1,530
Libya	24 Mar 2020	10-Aug-21	271,981	2,134	3,781	31	1.4%	4,013		712,033		
Guinea-Bissau	25 Mar 2020	08-Aug-21	4,788	-	79	-	1.6%	249		28,097	2,374	120
Mali	25 Mar 2020	10-Aug-21	14,652	5	534	-	3.6%	75		173,242	86,477	430
Botswana	30 Mar 2020	09-Aug-21	130,771	-	1,832	-	1.4%	5,677		243,894	132,466	5,630
Sierra Leone	31 Mar 2020	08-Aug-21	6,315	-	121	-	1.9%	81		82,145	15,170	190
Burundi	31 Mar 2020	09-Aug-21	8,800	-	38	-	0.4%	76				
Malawi	02 Apr 2020	10-Aug-21	56,574	439	1,874	24	3.3%	304	-	464,848	159,229	830
South Sudan	05 Apr 2020	10-Aug-21	11,139	18	120	-	1.1%	101	-	52,226	4,763	40
Sao Tome and Principe	06 Apr 2020	10-Aug-21	2,476	1	37	-	1.5%	1,151		32,107	11,871	5,420
Comoros	30 Apr 2020	07-Aug-21	4,031	-	147	-	3.6%	474		121,092	67,783	7,790
Lesotho	13May 2020	10-Aug-21	13,845	2	391	1	2.8%	651		36,637	36,311	1,690
			196,611,744	403,190	4,148,041	4,670	2.1%					

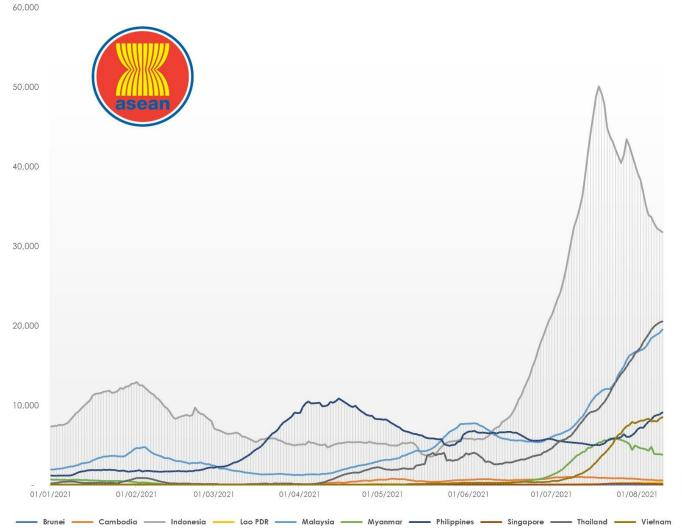
COVID-19 Epi curve among ASEAN Countries

as of 10 August 2021



7-Day Rolling Average of COVID-19 new cases

as of 10 August 2021

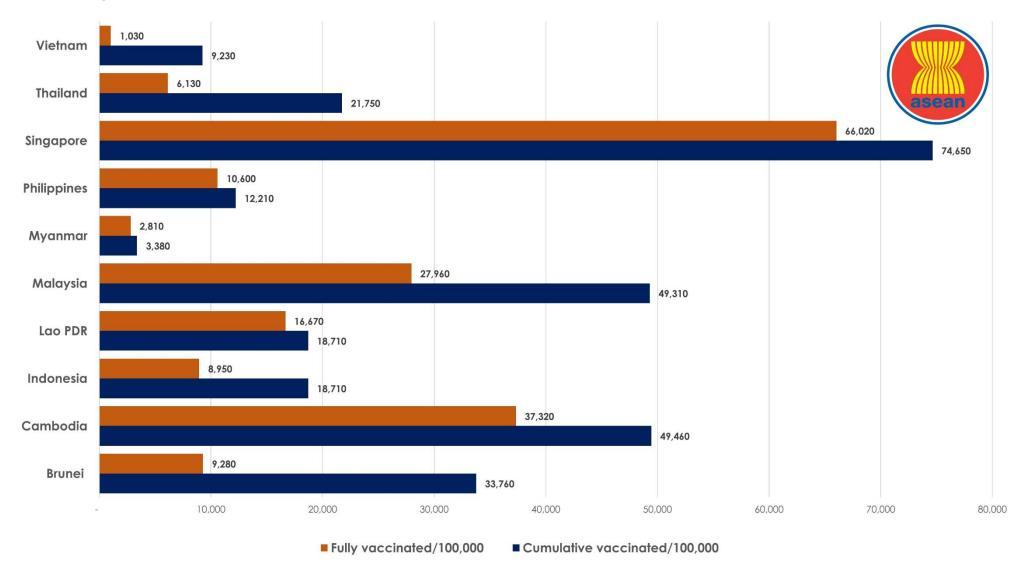


ASEAN Country	New Cases Rate of Change 7-Day Window*	P-value
Brunei	1.158	0.049
Cambodia	-14.908	0
Indonesia	-532.556	0
Lao PDR	-0.73	0.336
Malaysia	329.566	0
Myanmar	-135.291	0.049
Philippines	244.52	0
Singapore	-5.847	0
Thailand	358.194	0
Vietnam	32.929	0.465

*Beta coefficient of linear line of best fit; equal to the rate of change in the 7-day rolling average of new cases over the past 7 days (as of August 10, 2021)

COVID-19 Vaccination Status

as of 10 August 2021



Re-opening Tracker as of 9 August 2021

			REQUII	REMENT			
ASEAN MEMBER STATE	population has be at least one dos	of the high-risk en vaccinated with se of a COVID-19 cine.	has a level of imme either recovered have been vacci	e total population nunity to COVID-19; from COVID-19 or nated with at least OVID-19 vaccine.	new cases that is <10 cases p		
	% of High risk population with one dose	Projected Completion Date	% of Total population with one dose	Projected Completion Date	Daily cases/ 100,000	Test positivity last 14 days	
Brunei	72.4	Oct 2021	33.5		0.330		
Cambodia	>80.0	Jun 2021	52.7		3.401		
Indonesia	76.8	Oct 2021	20.7	> 12 mos	11.82`1	24.8	
Lao PDR	65.6	Nov 2021	20.2	Apr 2022	3.579		
Malaysia	>80.0	Jul 2021-	51.0	Sep 2021	59.732	10.4	
Myanmar	13.6	-	3.8	-	7.077	35.0	
Philippines	53.8	Dec 2021	14.3		8.186	13.7	
Singapore	>80.0	May 2021	77.7	Jul 2021	1.560	0.2	
Thailand	62.5	Oct 2021	22.8	Jan 2022	29.305		
Vietnam	36.4	Dec 2021	9.9	Jan 2022	8.597	6.8	

