ASEAN Biodiaspora Virtual Center

Brief Summary Mpox Situation Report

GLOBAL & ASEAN REGION

January 1, 2025



GLOBAL

To date, 118,367 cases of mpox and 268 deaths (CFR=0.23%) have been reported across 127 countries globally with clade II as a dominant variant. Six countries outside Africa have also reported severe clade Ib (Sweden, Thailand, Germany, the United Kingdom, the United States, Canada, and Belgium).

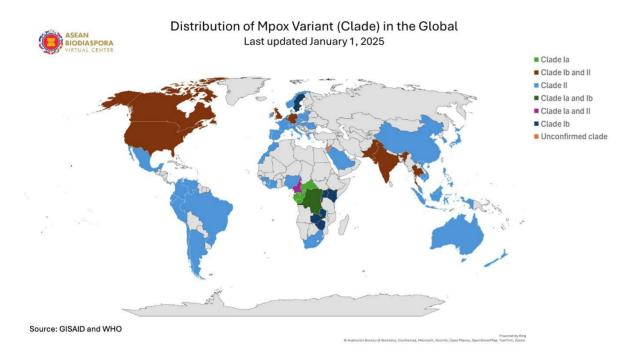


Figure 1. Global Distribution of Mpox Clade Source: Our World in Data (https://www.

AFRICA

As of January 1, 2025, The Democratic Republic of the Congo (DRC) has reported a total of 10,492 cases with 45 deaths (CFR=0.43%), predominantly clade Ib variant. A vaccination campaign began on October 5, 2024.

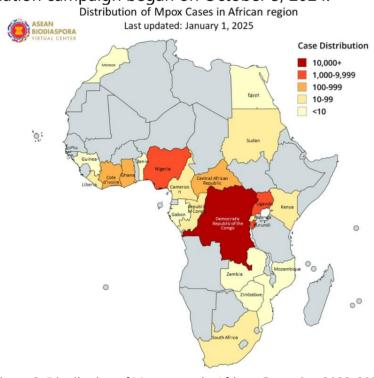
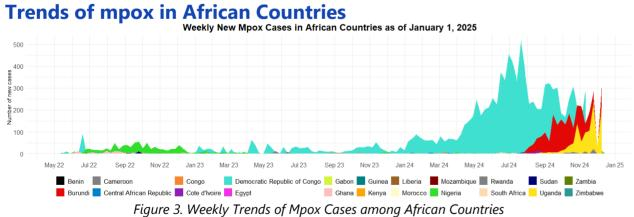


Figure 2. Distribution of Mpox cases in African Countries, 2022-2024



Weekly trends of mpox in African Countries (2022-2024)

Source: Our World in Data (https://raw.githubusercontent.com/owid/mo

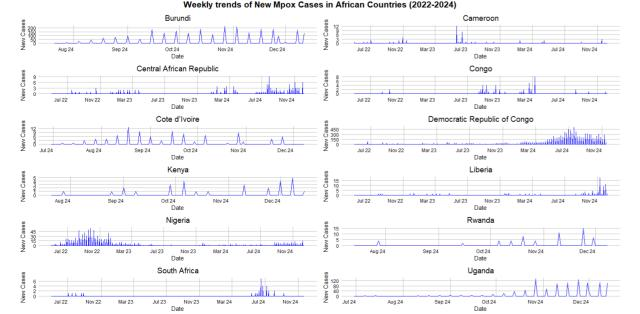


Figure 4. Weekly trends of Mpox Cases in African Countries (2022-2024)

ASEAN

A total of 1,279 confirmed cases, including 20 deaths (CFR=1.56%), have been reported in the region. There is no new confirmed case since the previous report on December 25, 2024.

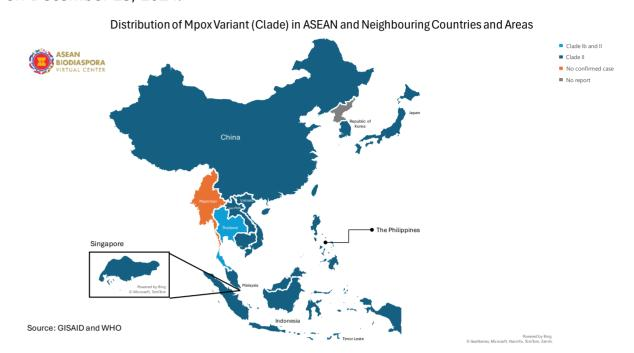


Figure 5. The distribution of mpox variants in ASEAN and Neighbouring Countries and Areas

Distribution of mpox cases in ASEAN Region 2023-2024

Table 1. Number of confirmed mpox cases and deaths in ASEAN **New Cases ASEAN Member State CFR** 0.00% Brunei Darussalam Cambodia² 0 0.00% Indonesia³ 0.00% Lao PDR⁴ 0 0 0.00% Malaysia⁴ 0 0.00% Myanmar⁴ 0 0.00% 1.92% Philippines⁵ 49 0 0 0.00% Thailand⁴ 853 1.17% 207 0 4.35% Viet Nam⁴ **ASEAN Total** 1,279 1.56%

Source: 1Ministry of Health Brunei Darussalam, 2Ministry of Health Cambodia, 3Ministry of Health Republic of Indonesia, ⁴Our World in Data, ⁵Department of Health Philippines, ⁶Ministry of Health Singapore.

Trends of mpox in the ASEAN Region

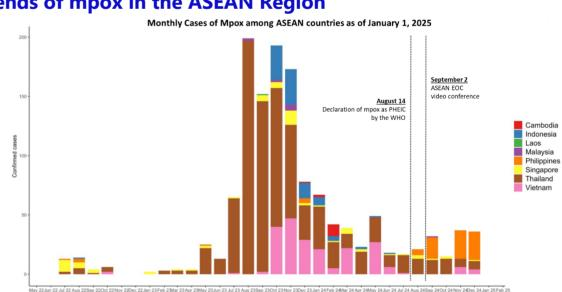


Figure 6. Trends of mpox cases in the ASEAN Region, July 2022 to January 1, 2025

Trends of mpox among ASEAN Member States

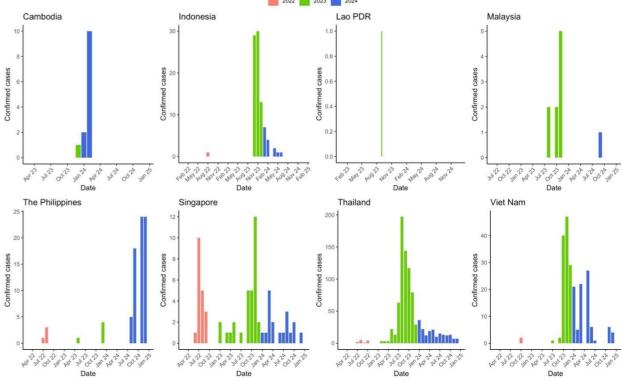


Figure 7. Trends of mpox cases among ASEAN member states, July 2022 to January 1, 2025