ASEAN Biodiaspora Virtual Center

Brief Summary Mpox Situation Report

GLOBAL & ASEAN REGION

April 3, 2025



GLOBAL

To date, 127,632 cases of mpox and 307 deaths (CFR=0.24%) have been reported across 131 countries globally with clade II as a dominant variant. Sixteen countries outside Africa have also reported severe clade Ib (Sweden, Thailand, India, Germany, the United Kingdom, the United States, Canada, Belgium, Oman, Pakistan, France, China, Ireland, Qatar, the United Arab Emirates, and Brazil).

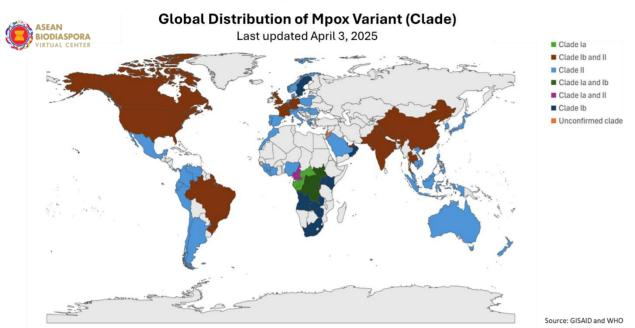


Figure 1. Global Distribution of Mpox Clade
Source: Our World in Data (https://raw.githubusercontent.com/owid/monkeypox/main/owid-monkeypox-data.csv)

AFRICA

As of April 3, 2025, The Democratic Republic of the Congo (DRC) has reported a total of **13,171 cases with 49 deaths (CFR=0.37%), predominantly clade Ib variant**.

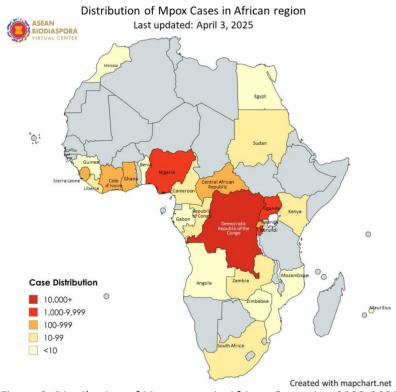


Figure 2. Distribution of Mpox cases in African Countries, 2022-2025
Source: Our World in Data (https://raw.githubusercontent.com/owid/monkeypox/main/owid-monkeypox-data.csv)

Trends of mpox in African Countries

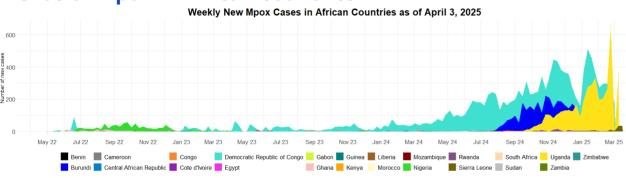


Figure 3. Weekly Trends of Mpox Cases among African Countries
Source: Our World in Data (https://raw.githubusercontent.com/owid/monkeypox/main/owid-monkeypox-data.csv

Weekly trends of mpox in African Countries (2022-2025)

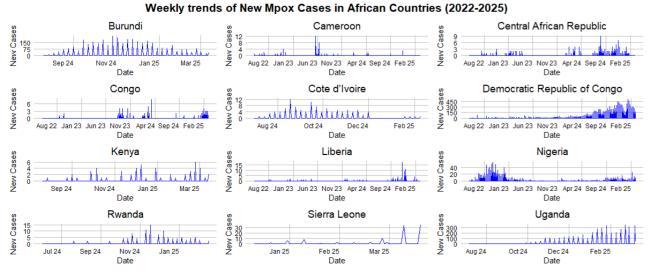


Figure 4. Weekly trends of Mpox Cases in African Countries (2022-2025)
Source: Our World in Data (https://raw.githubusercontent.com/owid/monkeypox/main/owid-monkeypox-data.csv)

ASEAN

A total of 1,346 confirmed cases, including 26 deaths (CFR=1.71%), has been reported in the region. There is no new case confirmed since the previous report.

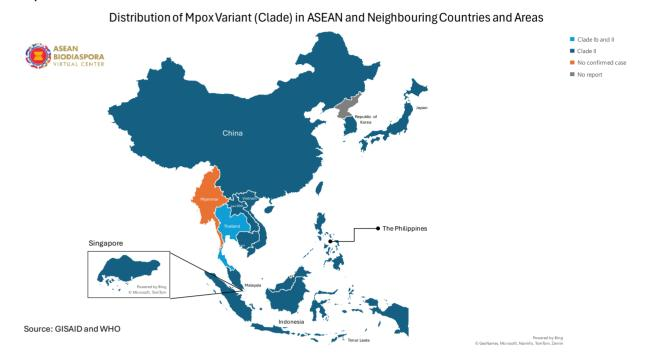


Figure 5. The distribution of mpox variants in ASEAN and Neighbouring Countries and Areas

Distribution of mpox cases in ASEAN Region 2023-2025

Table 1. Number of confirmed mpox cases and deaths in ASEAN

ASEAN Member State	Cumulative Cases 2023-2025	New Cases Since March 27	Cumulative Deaths 2023-2025	New Deaths Since March 27	CFR
Brunei Darussalam ¹	0	0	0	0	0.00%
Cambodia ²	20	0	0	0	0.00%
Indonesia ³	87	0	0	0	0.00%
Lao PDR ¹	1	0	0	0	0.00%
Malaysia ¹	12	0	0	0	0.00%
Myanmar ¹	0	0	0	0	0.00%
Philippines ¹	104	0	4	3	3.85%
Singapore ⁴	53	0	0	0	0.00%
Thailand ¹	860	0	13	0	1.51%
Viet Nam ¹	209	0	9	0	4.31%
ASEAN Total	1,346	0	26	3	1.93%

Source: ¹WHO Mpox Outbreak: Global Trends, ²Ministry of Health Cambodia, ³Ministry of Health Republic of Indonesia, ⁴Ministry of Health Singapore.

Trends of mpox in the ASEAN Region

Monthly Cases of Mpox among ASEAN countries as of April 3, 2025

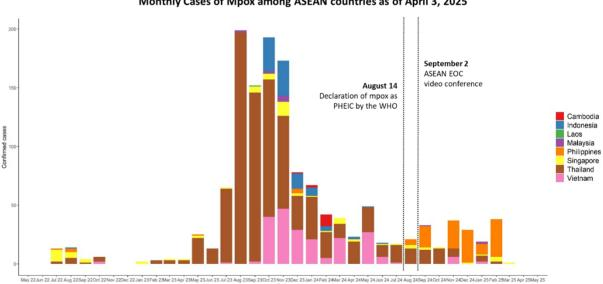


Figure 6. Trends of mpox cases in the ASEAN Region, July 2022 to April 3, 2025

Trends of mpox among ASEAN Member States

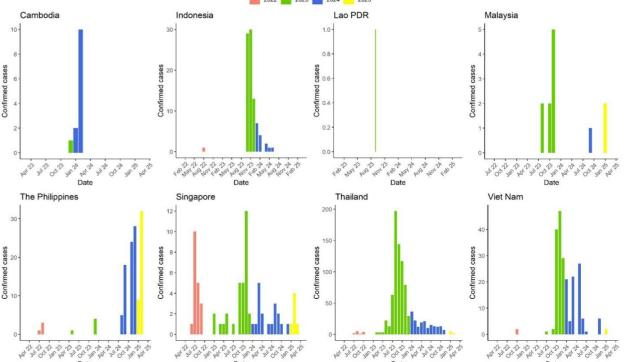


Figure 7. Trends of mpox cases among ASEAN member states, July 2022 to April 3, 2025