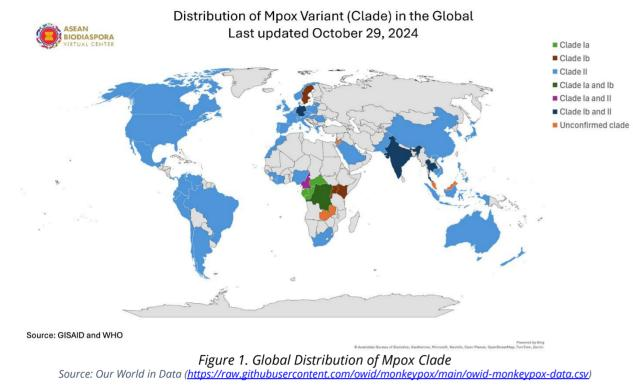
# **ASEAN Biodiaspora Virtual Center** Brief Summary Mpox Situation Report **GLOBAL & ASEAN REGION**

October 29, 2024

**GLOBAL** 

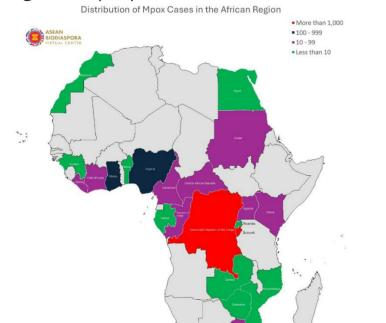
With Support by: ease Control and 📒 bluedot Canada 🍚 Korea Di

**Clade II mpox** remains the predominant variant globally. To date, 110,570 cases and 237 deaths (CFR=0.21%) have been reported from 124 countries.



# **AFRICA**

As of October 29, The Democratic Republic of the Congo (DRC) has reported a total of 7,414 cases with 27 deaths (CFR=0.36%), predominantly clade **Ib variant**. A vaccination campaign began on October 5 and is currently underway, reaching 40,547 people.



# **ASEAN**

A total of 1,228 confirmed cases, including 18 deaths (CFR=1.47%), have been reported in the region. One case of the Ib clade was reported in Thailand. There are no new confirmed cases since the previous report on October 25, 2024.



*Figure 5. The distribution of mpox variants in the ASEAN region* 

### **Distribution of mpox cases in ASEAN Region 2023-2024**


Table 1. Number of confirmed mpox cases and deaths in ASEAN					
ASEAN Member State	Cumulative Cases 2023-2024	New Cases Since October 25	Cumulative Deaths 2023-2024	New Deaths Since October 25	CFR
Brunei Darussalam <sup>1</sup>	0	0	0	0	0.00%
Cambodia <sup>2</sup>	20	0	0	0	0.00%
Indonesia <sup>3</sup>	87	0	0	0	0.00%
Lao PDR <sup>4</sup>	1	0	0	0	0.00%
Malaysia <sup>4</sup>	10	0	0	0	0.00%
Myanmar <sup>4</sup>	0	0	0	0	0.00%
Philippines <sup>5</sup>	28	0	0	0	0.00%
Singapore <sup>6</sup>	48	0	0	0	0.00%
Thailand <sup>4</sup>	833	0	10	0	1.20%
Viet Nam <sup>4</sup>	201	0	8	0	3.98%
ASEAN Total	1,228	0	18	0	1.47%

Source: <sup>1</sup>Ministry of Health Brunei Darussalam, <sup>2</sup>Ministry of Health Cambodia, <sup>3</sup>Ministry of Health Republic of Indonesia, <sup>4</sup>Our World in Data, <sup>5</sup>Department of Health Philippines, <sup>6</sup>Ministry of Health Singapore.

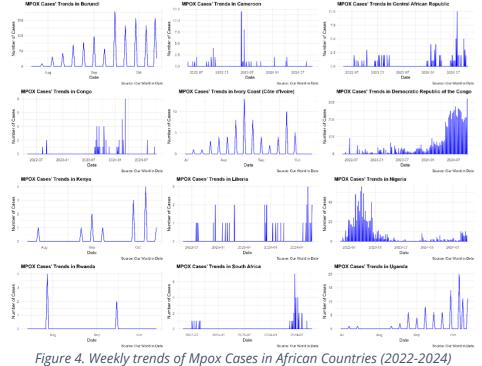
#### Trends of mpox in the ASEAN Region

Monthly Cases of Mpox among ASEAN countries as of October 29, 2024





#### Weekly trends of mpox in African Countries (2022-2024)



Source: Our World in Data (https://raw.git

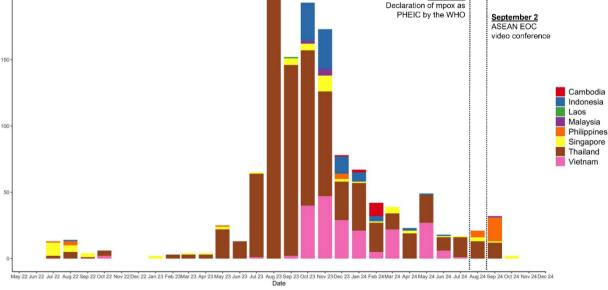


Figure 6. Trends of mpox cases in the ASEAN Region, July 2022 to October 29, 2024

### **Trends of mpox among ASEAN Member States**

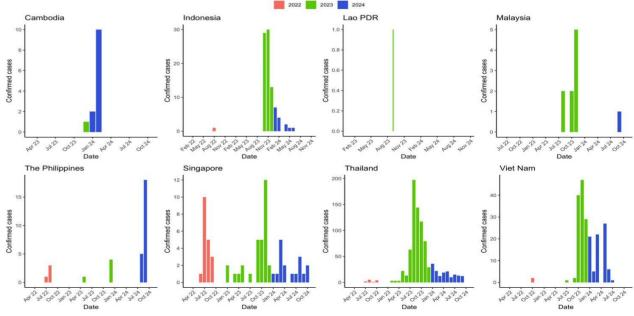


Figure 7. Trends of mpox cases among ASEAN member states, July 2022 to October 29, 2024