ASEAN Biodiaspora Virtual Center

Brief Summary Mpox Situation Report

GLOBAL & ASEAN REGION

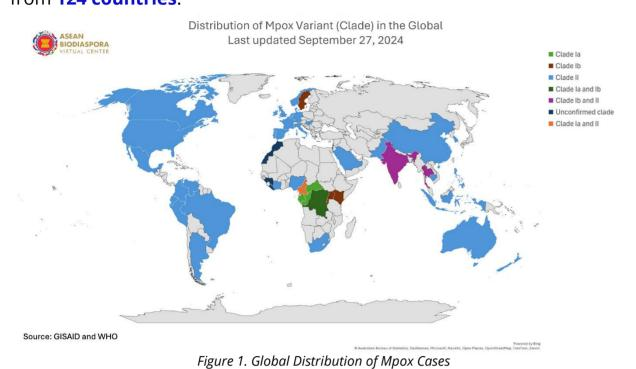
September 27, 2024



GLOBAL

Clade II mpox remains the predominant variant globally.

To date, 107,363 cases and 234 deaths (CFR=0.22%) have been reported from 124 countries.



Source: Our World in Data (https://raw.githubusercontent.com/owid/monkeypox/main/owid-monkeypox-data.csv)

AFRICA

As of September 27, The Democratic Republic of the Congo (DRC) has reported a total of 6,644 cases with 27 deaths (CFR=0.41%), predominantly clade Ib variant.

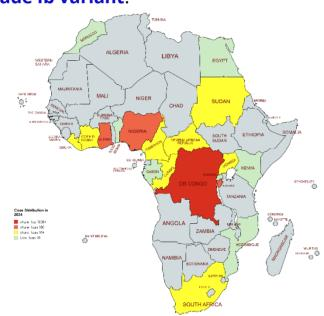


Figure 2. Distribution of Mpox cases in African Countries, 2022-2024
Source: Our World in Data (https://raw.githubusercontent.com/owid/monkeypox/main/owid-monkeypox-data.csv)

Trends of mpox in African Countries

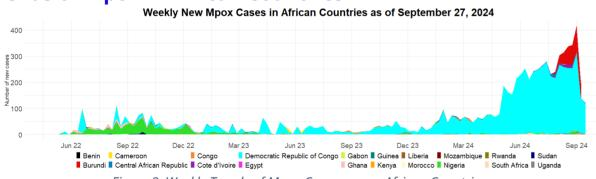


Figure 3. Weekly Trends of Mpox Cases among African Countries
Source: Our World in Data (https://raw.githubusercontent.com/owid/monkeypox/main/owid-monkeypox-data.csv/

Weekly trends of mpox in African Countries (2022-2024)

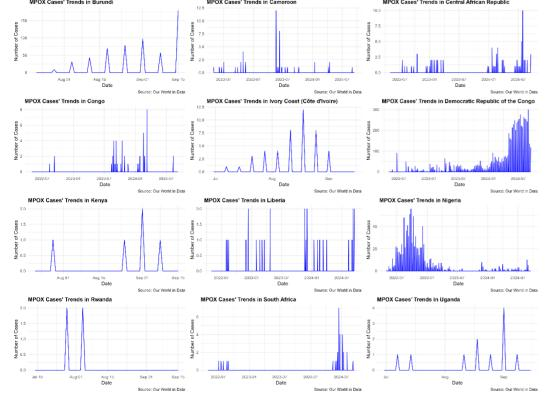


Figure 4. Weekly trends of Mpox Cases in African Countries (2022-2024)

ASEAN

A total of 1,200 confirmed cases, including 18 deaths (CFR=1.52%), have been reported. One case of the Ib clade was reported in Thailand. There have been no additional confirmed cases of clade II mpox since the previous report on September 23, 2024.



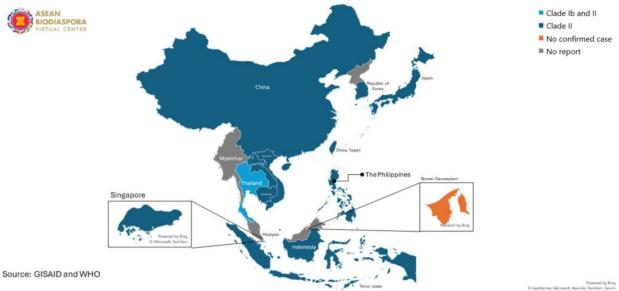


Figure 5. The distribution of mpox cases in the ASEAN region

Distribution of mpox cases in ASEAN Region 2023-2024

Table 1. Number of confirmed mpox cases and deaths in ASEAN ASEAN Member State Brunei Darussalam 0.00% Cambodia² 0 0.00% 0.00% Lao PDR⁴ 0 0.00% Malaysia⁴ 0.00% 0.00% 0 Myanmar⁴ Philippines⁵ 0.00% Singapore⁶ 0.00% 47 0 Thailand⁴ 1.22% Viet Nam⁴ 3.98% 201 0

Source: ¹Ministry of Health Brunei Darussalam, ²Ministry of Health Cambodia, ³Ministry of Health Republic of Indonesia, ⁴Our World in Data, ⁵Department of Health Philippines, ⁶Ministry of Health Singapore.

Trends of mpox in the ASEAN Region

ASEAN Total

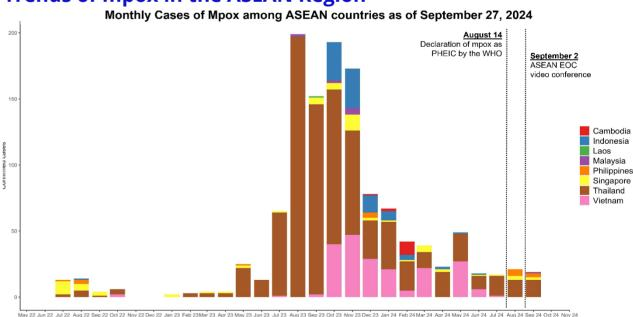


Figure 6. Trends of mpox in the ASEAN Region, July 2022 to September 27, 2024

Trends of mpox among ASEAN Member States

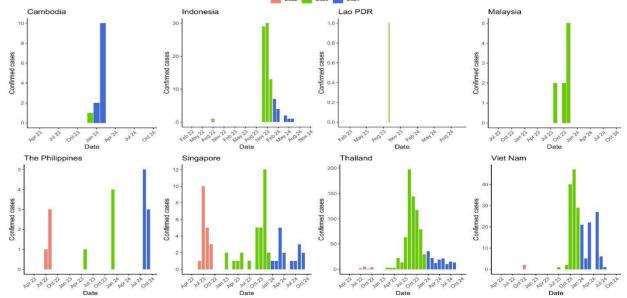


Figure 7. Trends of mpox among ASEAN member states, July 2022 to September 27, 2024