# **ASEAN Biological Threats Surveillance Centre**

## **Brief Summary Mpox Situation Report**

### **GLOBAL & ASEAN REGION**

June 26, 2025



#### **GLOBAL**

To date, 146,657 cases of mpox and 343 deaths (CFR=0.23%) have been reported across 133 countries globally with clade II as a dominant variant. Seventeen countries outside Africa have also reported severe clade Ib (Sweden, Thailand, India, Germany, the United Kingdom, the United States, Canada, Belgium, Oman, Pakistan, France, China, Qatar, the United Arab Emirates, Brazil, Switzerland, and Australia).

#### Global Distribution of Mpox Variant (Clade)

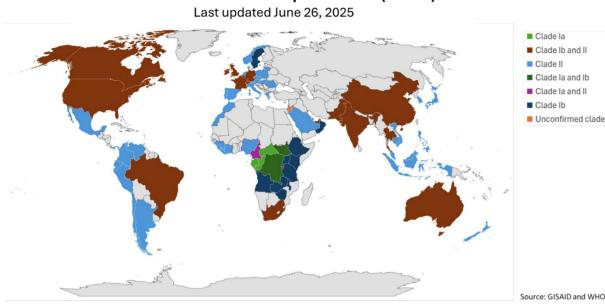


Figure 1. Global Distribution of Mpox Clade
Source: Our World in Data (<a href="https://raw.githubusercontent.com/owid/monkeypox/main/owid-monkeypox-data.csv">https://raw.githubusercontent.com/owid/monkeypox/main/owid-monkeypox-data.csv</a>)

#### **AFRICA**

As of June 26, 2025, The Democratic Republic of the Congo (DRC) has reported a total of **23,163 cases with 51 deaths (CFR=0.22%), predominantly clade lb variant.** 

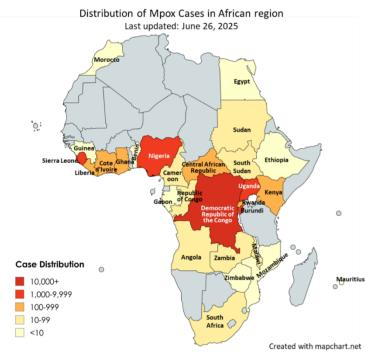
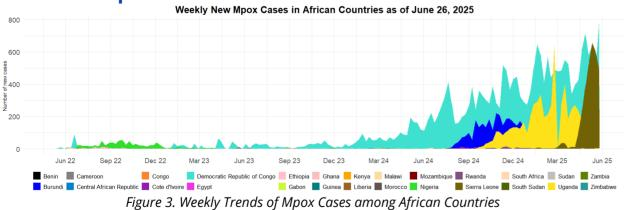


Figure 2. Distribution of Mpox cases in African Countries, 2022-2025
Source: Our World in Data (https://raw.githubusercontent.com/owid/monkeypox/main/owid-monkeypox-data.csv

#### **Trends of mpox in African Countries**

Source: Our World in Data (https://raw.githubu.



#### Weekly trends of mpox in African Countries (2022-2025)

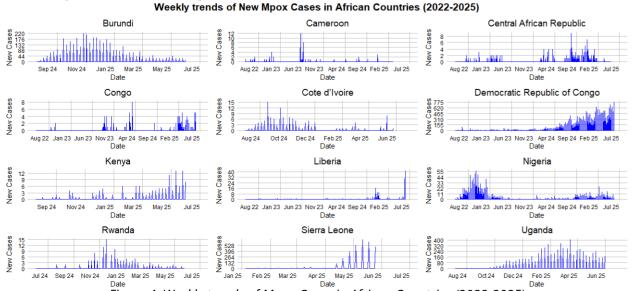


Figure 4. Weekly trends of Mpox Cases in African Countries (2022-2025)
Source: Our World in Data (https://raw.githubusercontent.com/owid/monkeypox/main/owid-monkeypox-data.csv)

#### **ASEAN**

A total of 1,405 confirmed cases, including 26 deaths (CFR=1.85%), has been reported in the region. There were 11 new confirmed cases since the previous report.

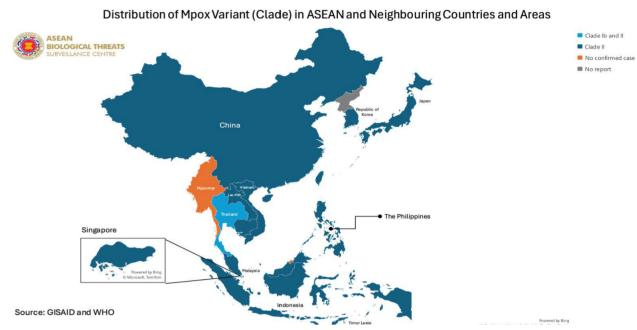


Figure 5. The distribution of mpox variants in ASEAN and Neighbouring Countries and Areas

#### Distribution of mpox cases in ASEAN Region 2023-2025

Table 1. Number of confirmed mpox cases and deaths in ASEAN

ASEAN Member State	Cumulative Cases 2023-2025	New Cases Since June 19	Cumulative Deaths	New Deaths Since June 19	CFR
Brunei Darussalam <sup>1</sup>	0	0	0	0	0.00%
Cambodia <sup>2</sup>	20	0	0	0	0.00%
Indonesia <sup>3</sup>	87	0	0	0	0.00%
Lao PDR <sup>1</sup>	1	0	0	0	0.00%
Malaysia <sup>1</sup>	15	0	0	0	0.00%
Myanmar <sup>2</sup>	0	0	0	0	0.00%
Philippines <sup>1</sup>	132	0	4	0	3.03%
Singapore <sup>4</sup>	57	1	0	0	0.00%
Thailand <sup>1</sup>	884	10	13	0	1.47%
Viet Nam <sup>1</sup>	209	0	9	0	4.31%
ASEAN Total	1,405	11	26	0	1.85%

**Source**: <sup>1</sup>WHO Mpox Outbreak: Global Trends, <sup>2</sup>Ministry of Health Cambodia, <sup>3</sup>Ministry of Health Republic of Indonesia, <sup>4</sup>Ministry of Health Singapore.

#### Trends of mpox in the ASEAN Region

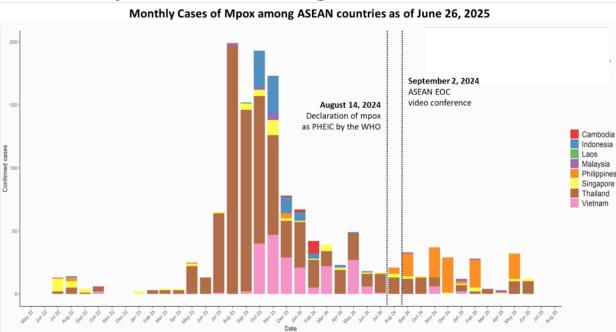


Figure 6. Trends of mpox cases in the ASEAN Region, July 2022 to June 26, 2025

#### **Trends of mpox among ASEAN Member States**

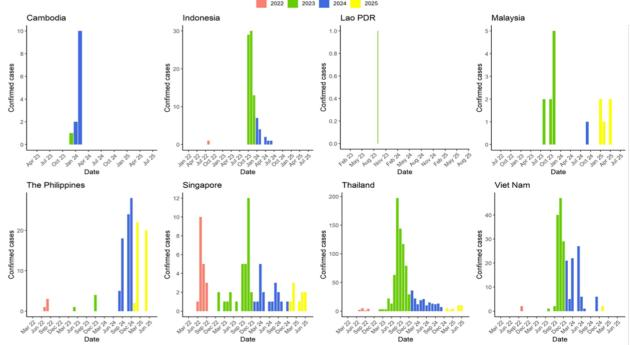


Figure 7. Trends of mpox cases among ASEAN member states, July 2022 to June 26, 2025