ASEAN Biodiaspora Virtual Center

Brief Summary Mpox Situation Report

GLOBAL & ASEAN REGION

March 20, 2025



GLOBAL

To date, 124,831 cases of mpox and 287 deaths (CFR=0.23%) have been reported across 130 countries globally with clade II as a dominant variant. Fifteen countries outside Africa have also reported severe clade Ib (Sweden, Thailand, India, Germany, the United Kingdom, the United States, Canada, Belgium, Oman, Pakistan, France, China, Ireland, the United Arab Emirates, and Brazil).

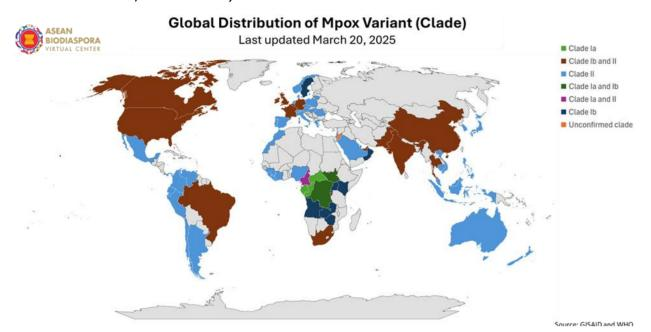


Figure 1. Global Distribution of Mpox Clade
Source: Our World in Data (https://raw.githubusercontent.com/owid/monkeypox/main/owid-monkeypox-data.csy)

AFRICA

As of March 20, 2025, The Democratic Republic of the Congo (DRC) has reported a total of 12,323 cases with 45 deaths (CFR=0.37%), predominantly clade lb variant.

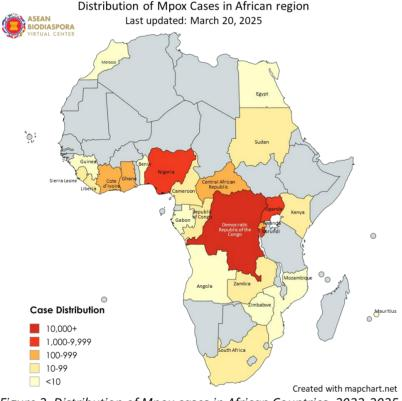


Figure 2. Distribution of Mpox cases in African Countries, 2022-2025
Source: Our World in Data (https://raw.githubusercontent.com/owid/monkeypox/main/owid-monkeypox-data.csv)

Trends of mpox in African Countries

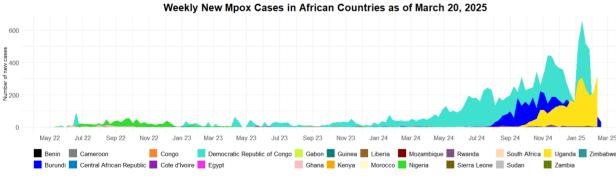


Figure 3. Weekly Trends of Mpox Cases among African Countries

Source: Our World in Data (https://rgw.githubusercontent.com/ouid/markeypox/mgin/ouid/markeypox/data.cs/)

Weekly trends of mpox in African Countries (2022-2025)

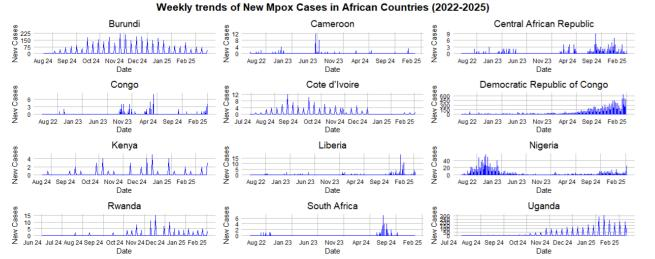


Figure 4. Weekly trends of Mpox Cases in African Countries (2022-2025)
Source: Our World in Data (https://raw.githubusercontent.com/owid/monkeypox/main/owid-monkeypox-data.csv)

ASEAN

A total of 1,309 confirmed cases, including 23 deaths (CFR=1.76%), has been reported in the region. There is no new confirmed case reported since the previous report.

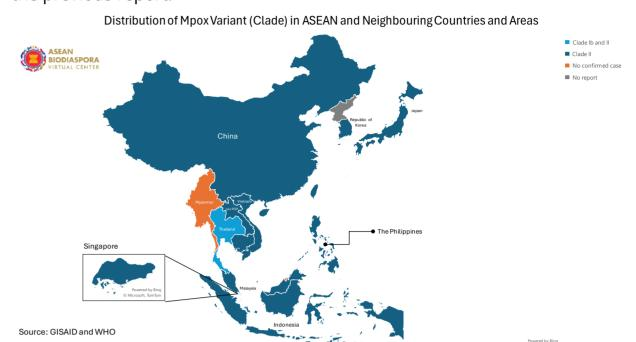


Figure 5. The distribution of mpox variants in ASEAN and Neighbouring Countries and Areas

Distribution of mpox cases in ASEAN Region 2023-2025

Table 1. Number of confirmed mpox cases and deaths in ASEAN

ASEAN Member State	Cumulative Cases 2023-2025	New Cases Since March 13	Cumulative Deaths 2023-2025	New Deaths Since March 13	CFR
Brunei Darussalam ¹	0	0	0	0	0.00%
Cambodia ²	20	0	0	0	0.00%
Indonesia ³	87	0	0	0	0.00%
Lao PDR ¹	1	0	0	0	0.00%
Malaysia ¹	12	0	0	0	0.00%
Myanmar ¹	0	0	0	0	0.00%
Philippines ¹	69	0	1	0	1.45%
Singapore ⁴	53	0	0	0	0.00%
Thailand ¹	858	0	13	0	1.52%
Viet Nam¹	209	0	9	0	4.31%
ASEAN Total	1,309	0	23	0	1.76%

Source: ¹WHO Mpox Outbreak: Global Trends, ²Ministry of Health Cambodia, ³Ministry of Health Republic of Indonesia, ⁴Ministry of Health Singapore.

Trends of mpox in the ASEAN Region

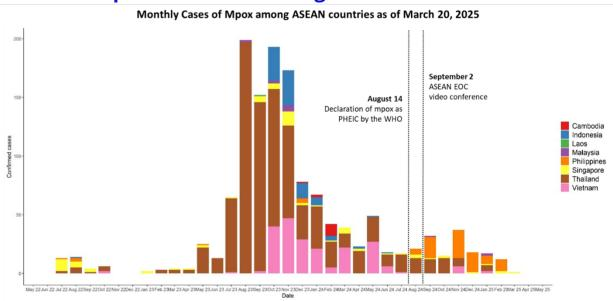


Figure 6. Trends of mpox cases in the ASEAN Region, July 2022 to March 20, 2025

Trends of mpox among ASEAN Member States

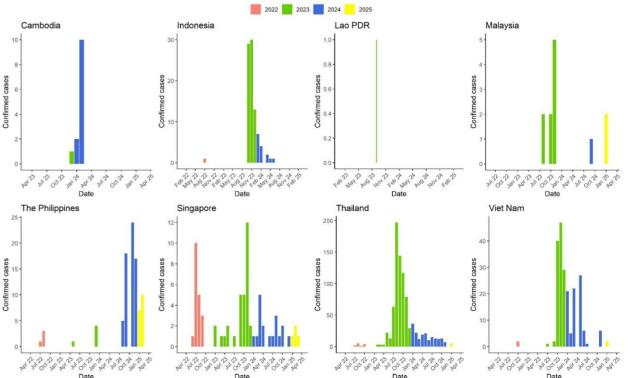


Figure 7. Trends of mpox cases among ASEAN member states, July 2022 to March 20, 2025