ASEAN Biological Threats Surveillance Centre

Brief Summary Mpox Situation Report

GLOBAL & ASEAN REGION

July 17, 2025



GLOBAL

To date, 146,051 cases of mpox and 359 deaths (CFR=0.25%) have been reported across 137 countries globally with clade II as a dominant variant. Eighteen countries outside Africa have also reported severe clade Ib (Sweden, Thailand, India, Germany, the United Kingdom, the United States, Canada, Belgium, Oman, Pakistan, France, China, Qatar, the United Arab Emirates, Brazil, Switzerland, Australia and Italy).

Global Distribution of Mpox Variant (Clade)

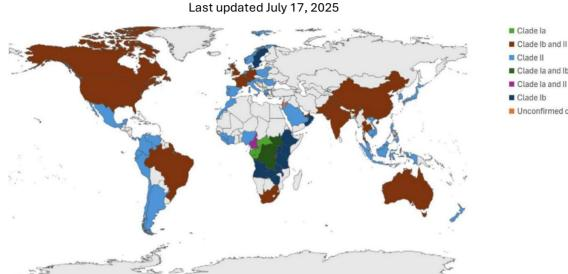


Figure 1. Global Distribution of Mpox Clade
Source: Our World in Data (https://raw.githubusercontent.com/owid/monkeypox/main/owid-monkeypox-data.csy)

AFRICA

As of July 17, 2025, The Democratic Republic of the Congo (DRC) has reported a total of **22,527 cases with 67 deaths (CFR=0.30%), predominantly clade Ib variant**.

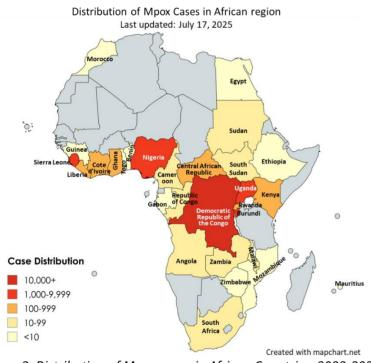
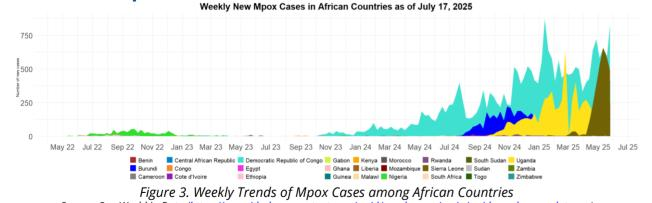


Figure 2. Distribution of Mpox cases in African Countries, 2022-2025

Source: Our World in Data (https://raw.githubusercontent.com/owid/monkeypox/main/owid-monkeypox-data.csv)

Trends of mpox in African Countries



Weekly trends of mpox in African Countries (2022-2025)




Figure 4. Weekly trends of Mpox Cases in African Countries (2022-2025)
Source: Our World in Data (https://raw.githubusercontent.com/owid/monkeypox/main/owid-monkeypox-data.csv)

ASEAN

Source: GISAID and WHO

A total of 1,426 confirmed cases, including 27 deaths (CFR=1.89%), has been reported in the region. There was a new confirmed case since the previous report.

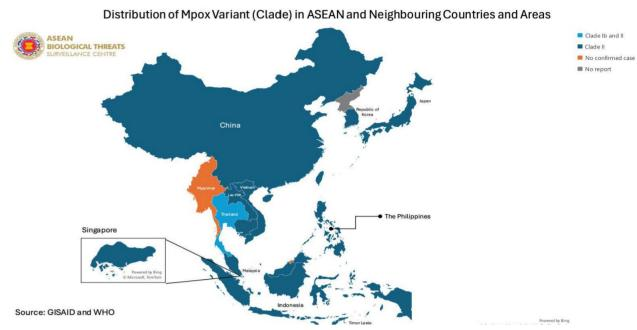


Figure 5. The distribution of mpox variants in ASEAN and Neighbouring Countries and Areas

Distribution of mpox cases in ASEAN Region 2023-2025

Table 1. Number of confirmed mpox cases and deaths in ASEAN

Table 1. Number of confirmed hipox cases and deaths in ASEAN					
ASEAN Member State	Cumulative Cases 2023-2025	New Cases Since July 10	Cumulative Deaths	New Deaths Since July 10	CFR
Brunei Darussalam ¹	0	0	0	0	0.00%
Cambodia ²	20	0	0	0	0.00%
Indonesia ³	87	0	0	0	0.00%
Lao PDR ¹	1	0	0	0	0.00%
Malaysia ¹	15	0	0	0	0.00%
Myanmar ²	0	0	0	0	0.00%
Philippines ¹	152	0	5	0	3.29%
Singapore ⁴	58	1	0	0	0.00%
Thailand ¹	884	0	13	0	1.47%
Viet Nam ¹	209	0	9	0	4.31%
ASEAN Total	1,426	1	27	0	1.89%

Source: ¹WHO Mpox Outbreak: Global Trends, ²Ministry of Health Cambodia, ³Ministry of Health Republic of Indonesia, ⁴Ministry of Health Singapore.

Trends of mpox in the ASEAN Region

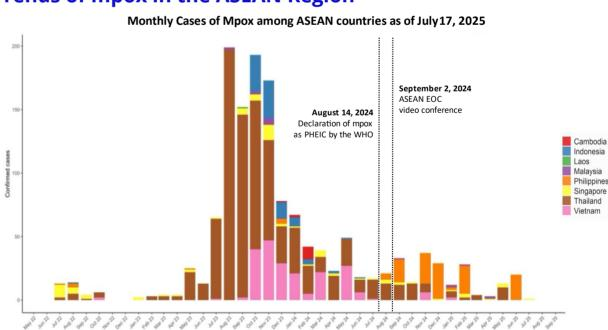


Figure 6. Trends of mpox cases in the ASEAN Region, July 2022 to July 17, 2025

Trends of mpox among ASEAN Member States

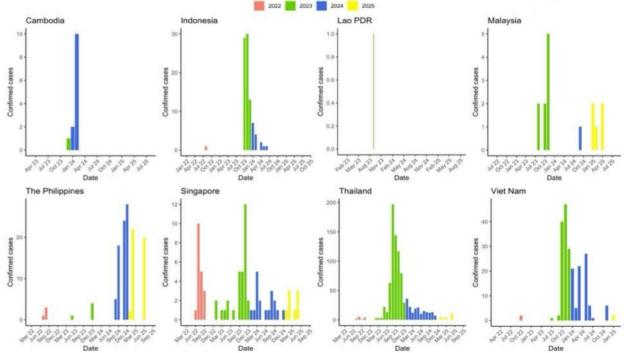


Figure 7. Trends of mpox cases among ASEAN member states, July 2022 to July 17, 2025