ASEAN Biological Threats Surveillance Centre

Brief Summary Mpox Situation Report

GLOBAL & ASEAN REGION

May 8, 2025



GLOBAL

To date, 134,856 cases of mpox and 318 deaths (CFR=0.24%) have been reported across 131 countries globally with clade II as a dominant variant. Sixteen countries outside Africa have also reported severe clade Ib (Sweden, Thailand, India, Germany, the United Kingdom, the United States, Canada, Belgium, Oman, Pakistan, France, China, Ireland, Qatar, the United Arab Emirates, and Brazil).

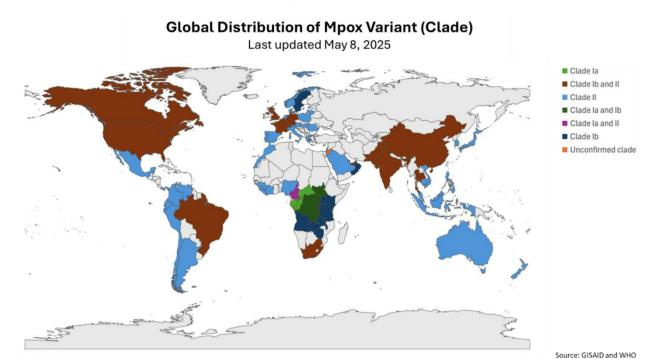


Figure 1. Global Distribution of Mpox Clade Source: Our World in Data (https://raw.githubusercontent.com/owid/n nonkeypox/main/owid-monkeypox-data.csv)

AFRICA

As of May 8, 2025, The Democratic Republic of the Congo (DRC) has reported a total of 18,093 cases with 51 deaths (CFR=0.28%), predominantly clade Ib variant.

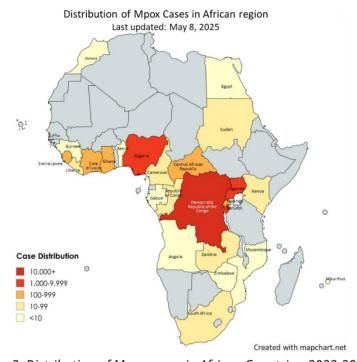


Figure 2. Distribution of Mpox cases in African Countries, 2022-2025 Source: Our World in Data (https://raw.githubusercontent.com/owid/monkeypox/main/owid-monkeypox-data.csv)

Trends of mpox in African Countries

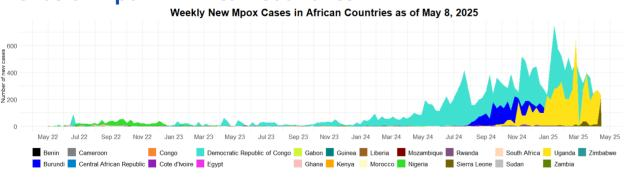


Figure 3. Weekly Trends of Mpox Cases among African Countries

Weekly trends of mpox in African Countries (2022-2025)

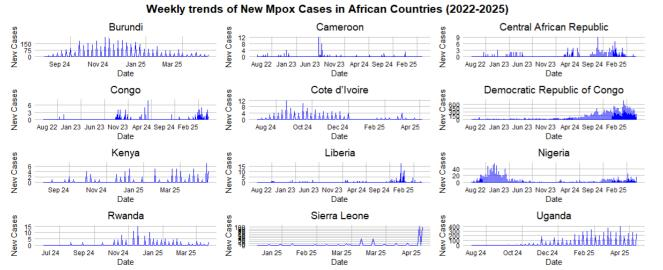


Figure 4. Weekly trends of Mpox Cases in African Countries (2022-2025) Source: Our World in Data (https://raw.githubusercontent.com/owid/monkeypox/main/owid-monkeypox-data.csv)

ASEAN

A total of 1,354 confirmed cases, including 26 deaths (CFR=1.92%), has been reported in the region. One new case has been confirmed since the previous report.

Distribution of Mpox Variant (Clade) in ASEAN and Neighbouring Countries and Areas

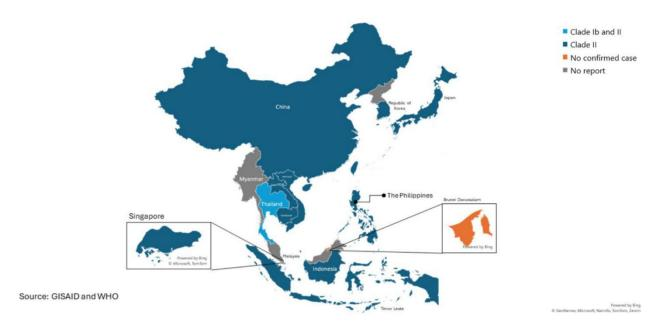


Figure 5. The distribution of mpox variants in ASEAN and Neighbouring Countries and Areas

Distribution of mpox cases in ASEAN Region 2023-2025

Table 1. Number of confirmed mpox cases and deaths in ASEAN

ASEAN Member State	Cumulative Cases 2023-2025	New Cases Since April 24	Cumulative Deaths 2023-2025	New Deaths Since April 24	CFR
Brunei Darussalam ¹	0	0	0	0	0.00%
Cambodia ²	20	0	0	0	0.00%
Indonesia ³	87	0	0	0	0.00%
Lao PDR ¹	1	0	0	0	0.00%
Malaysia ¹	15	0	0	0	0.00%
Myanmar ¹	0	0	0	0	0.00%
Philippines ¹	104	0	4	0	3.85%
Singapore ⁴	54	1	0	0	0.00%
Thailand ¹	864	0	13	0	1.50%
Viet Nam¹	209	0	9	0	4.31%
ASEAN Total	1,354	1	26	0	1.92%

Source: 1WHO Mpox Outbreak: Global Trends, 2Ministry of Health Cambodia, 3Ministry of Health Republic of Indonesia, ⁴Ministry of Health Singapore.

Trends of mpox in the ASEAN Region

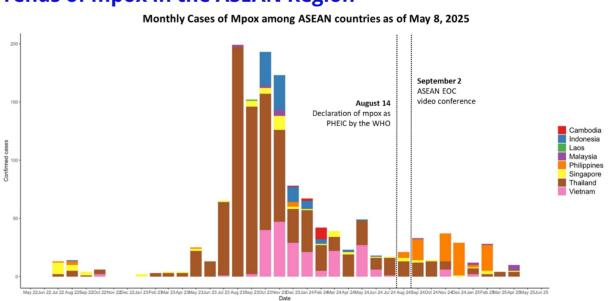


Figure 6. Trends of mpox cases in the ASEAN Region, July 2022 to May 8, 2025

Trends of mpox among ASEAN Member States

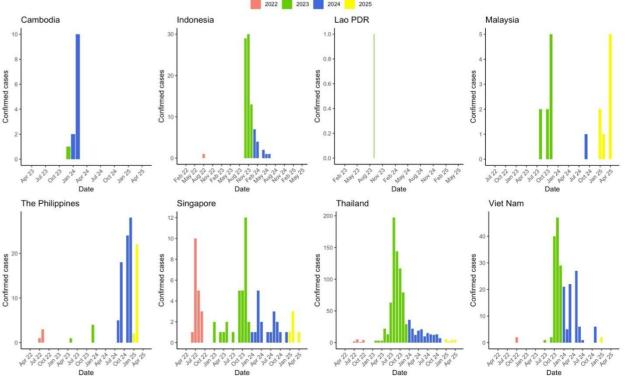


Figure 7. Trends of mpox cases among ASEAN member states, July 2022 to May 8, 2025